

STRUCTURED FINANCE TRANSACTION PERFORMANCE REPORTING

ASSET CLASS		
Consumer ABS		\checkmark
TRANSACTION NAME		
BBVA Consumo	11 FT	∨
TRANSACTION PROFILE		
Transaction name	BBVA Consumo 11 FT	
Issuer LEI	959800MS2YAEL86BHM20	
Asset class	Consumer ABS	
Closing date	15 March 2021	
Country of assets	Spain	
Pool type	Static	
REPORT INFORMATION		
Date of publication	23 October 2024	

Last date of investor report

30 September 2024

TRANSACTION OVERVIEW



 $\dots \checkmark$

BBVA Consumo 11 FT

Notes profile

	Currency ¹	Coupon type¹	Frequency ¹	Spread/ Coupon¹	Outstand	ing balance¹	Credit enha	ancement ¹
					Mar 2021	Sep 2024	Mar 2021	Sep 2024
Class A	EUR	Fixed	3M	0.02%	2,350,000,000	421,648,045	11.00%	37.17%
Class B	EUR	Fixed	3M	0.50%	150,000,000	150,000,000	5.00%	10.93%

	Rating	Validity date
Class A	AAA (SF)	10 Nov 2023
Class B	BBB- (SF)	10 Nov 2023

Counterparties

Entity role	Entity name	Rating	Validity date
Account bank	Banco Bilbao Vizcaya Argentaria S.A.	**	
Arranger	Banco Bilbao Vizcaya Argentaria S.A.	**	
Cash manager	Europea De Titulizacion SGFT S.A.		
Issuer	Bbva Consumo 11 Fondo De Titulizacion		
Originator	Banco Bilbao Vizcaya Argentaria S.A.	**	
Paying agent	Banco Bilbao Vizcaya Argentaria S.A.	**	
Servicer	Banco Bilbao Vizcaya Argentaria S.A.	**	

¹ Source: Transaction report

² Source: EDW

TRANSACTION OVERVIEW

BBVA Consumo 11 FT

Portfolio profile

	Mar 2021	Sep 2024
Outstanding portfolio balance ¹	2,499,998,591 EUR	563,374,320 EUR
Weighted average asset yield ¹	6.81%	6.98%

Concentration

	N	lar 2021	Sep 2024	
	Share Geo/Business		Share	Geo/Business
Top 1 region (borrower) ¹	27.85%	Cataluña	26.68%	Cataluña

	Mar 2021	Jun 2021	Sep 2024
	Share	Share	Share
Top 1 obligor ¹	0.00%	0.00%	0.01%
Top 10 obligor ²		0.04%	0.07%
Top 100 obligor ²		0.28%	0.59%





¹ Source: Transaction report

² Source: EDW

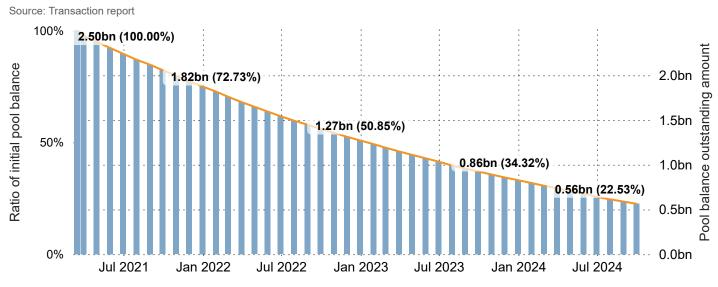
ASSET PERFORMANCE | DELINQUENCIES



. . .

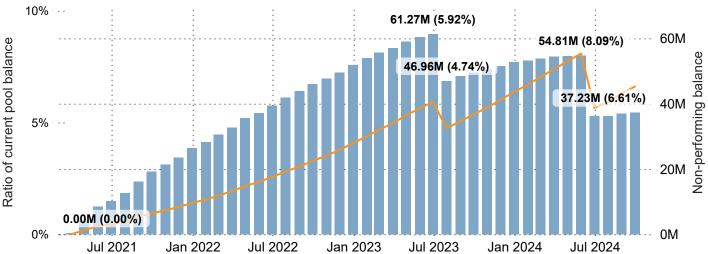
BBVA Consumo 11 FT

Asset pool balance (currency : EUR)



Non-performing balance due for more than 30 days in arrears (currency : EUR)

Source: Transaction report



Non-performing balance due for more than 90 days in arrears (currency : EUR)

Source: Transaction report 8% 60M 54.04M (5.22%) 49.92M (7.37%) Ratio of current pool balance Non-performing balance 6% 40.28M (4.06%) 40M 32.58M (5.78%) 4% 20M 2% (0.11%) 2.56M 0M 0% Jul 2021 Jan 2022 Jul 2022 Jan 2023 Jul 2023 Jan 2024 Jul 2024

Scope Credit Analysis | Page 3

ASSET PERFORMANCE | DEFAULTS, RECOVERIES & PREPAYMENTS

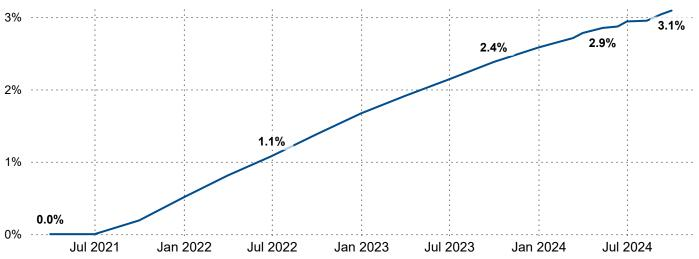


. . .

BBVA Consumo 11 FT

Cumulative default ratio (default : 6M)

Source: Transaction report



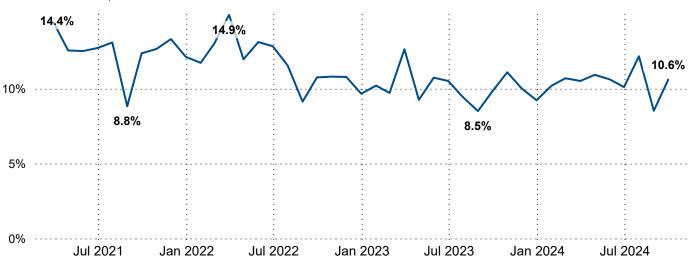
Cumulative recovery ratio (default : 6M)

Source: Transaction report



Annualised constant prepayment rate (CPR)

Source: Transaction report



ASSET PERFORMANCE | DEFAULTS, RECOVERIES & PREPAYMENTS



. . .

BBVA Consumo 11 FT

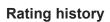
Annualised constant default ratio (CDR)

Source: EDW



NOTES PERFORMANCE | NOTES RATING & METRICS

BBVA Consumo 11 FT



Source: Scope

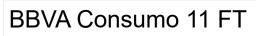
		•	Class A Class	sВ		
AAA (SF)				Class	A : AAA (SF)	Class A : AAA (SF)
AA+ (SF)	••••••••		••••••••••••	••••••••••••••••••••••••••••••••••••••		
AA (SF)	• • • • • • • • • • • • • • • • • • •	· • • • • • • • • • • • • • • • • • • •	:			
AA- (SF)	••••••••••••••••••••••••••••••••••••••	· · · · · · · · · · · · · · · · · · ·		••••••••••••••••••••••••••••••••••••••	• • • • • • • • • • • • • • • • • • •	· · · · · · · · · · · · · · · · · · ·
A+ (SF)			,	••••••••••••••••••••••••••••••••••••••	• • • • • • • • • • • • • • • • • • •	• • • • • • • • • • • • • • • • • • •
A (SF)	••••••••••••••••••••••••••••••••••••••	· · · · · · · · · · · · · · · · · · ·	:	:	• • • • • • • • • • • • • • • • • • •	· · · · · · · · · · · · · · · · · · ·
A- (SF)	••••••	••••••	••••••	•••••	• • • • • • • • • • • • • • • • • • •	••••••
BBB+ (SF)	•••••		•••••	•••••	•••••	••••••
BBB (SF)	••••••••	••••••	••••••	•••••••••	• • • • • • • • • • • • • • • • • • • •	••••••••••
BBB- (SF)	••••••	••••••	•••••	•••••	••••••	Class B : BBB- (SF)
BB+ (SF)	•				· · ·	
BB (SF)	••••••	••••••	•••••	•••••	••••••	••••••
BB- (SF)	••••••••	••••••	••••••	•••••••	••••••••••	•••••••
B+ (SF)	• • • • • • • • • • • • • • • • • • • •	••••••	••••••	••••••	••••••	••••••
B (SF)	•••••••		••••••	••••••		••••••••••
B- (SF)	••••••••	••••••	••••••••	••••••••	• • • • • • • • • • • • • • • • • • •	••••••••••
CCC (SF)	•••••••	••••••	••••••	•••••••	· • • • • • • • • • • • • • • • • • • •	••••••••
CC (SF)	•••••••	••••••	•••••••••	••••••••	• • • • • • • • • • • • • • • • • • •	•••••••••
C (SF)	••••••		••••••	•••••	• • • • • • • • • • • • • • • • • • •	
D (SF)/WD (SF)	• • • • • • • • • • • • • • • • • • •	•••••	• • • • • • • • • • • • • • • • • • • •	•••••••	••••••	• • • • • • • • • • • • • • • • • • • •
Jul 2021	Jan 2022	Jul 2022	Jan 2023	Jul 2023	Jan 2024	Jul 2024

	10 Mar 2021	15 Mar 2021	10 Feb 2022	22 Dec 2022	10 Nov 2023
Class A	AA- (SF)	AA- (SF)	AA- (SF)	AA+ (SF)	AAA (SF)
Class B	BBB- (SF)				



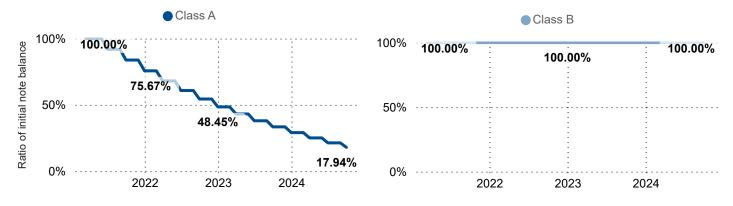


NOTES PERFORMANCE | NOTES RATING & METRICS



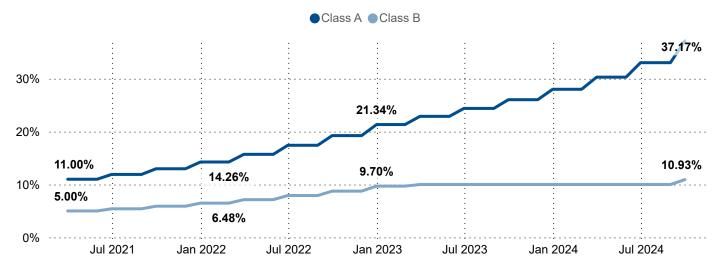
Outstanding notes balance

Source: Transaction report



Credit enhancement

Source: Transaction report



. . .

NOTES PERFORMANCE | NOTES RATING & METRICS





Notes overcollateralisation

Source: Transaction report





... ∨





 $\dots \checkmark$

BBVA Consumo 11 FT

Remarks on the transaction

Field name	Description
Credit enhancement	Either as per the investor report or computed as the ratio of (i) the sum of those liabilities' nominal value which rank junior to the notes under consideration, and (ii) the sum of all liabilities' nominal value.
Cumulative default ratio	Ratio of (i) the sum of defaulted amounts since closing and (ii) the initial portfolio balance.
Cumulative recovery ratio	Ratio of (i) the sum of recovered amounts (as per the investor report definition) and (ii) the sum of defaulted amounts since closing.
Notes overcollateralisation	Ratio of (i) the sum of the aggregate loan balance and the reserve account's balance and (ii) the sum of the relevant notes' and all those notes' nominal value which rank pari-passu or senior to the relevant note.
Outstanding notes balance	The relevant note's nominal value at the relevant date.
Outstanding portfolio balance	Aggregate loan balance at the relevant date.



Scope Ratings GmbH

Headquarters Berlin	Frankfurt am Main	Paris
Lennéstraße 5	Neue Mainzer Straße 66-68	10 avenue de Messine
D-10785 Berlin	D-60311 Frankfurt am Main	FR-75008 Paris
Phone +49 30 27891 0	Phone +49 69 66 77 389 0	Phone +33 6 6289 3512
Oslo	Madrid	Milan
Karenslyst allé 53	Paseo de la Castellana 141	Via Nino Bixio, 31
N-0279 Oslo	E-28046 Madrid	20129 Milano MI
Phone +47 21 09 38 35	Phone +34 91 572 67 11	Phone +39 02 30315 814

Scope Ratings UK Limited

52 Grosvenor Gardens London SW1W 0AU Phone +44 20 7824 5180

info@scoperatings.com www.scoperatings.com

Disclaimer

© 2024 Scope SE & Co. KGaA and all its subsidiaries including Scope Ratings GmbH, Scope Ratings UK Limited, Scope Fund Analysis GmbH, and Scope ESG Analysis GmbH (collectively, Scope). All rights reserved. The information and data supporting Scope's ratings, rating reports, rating opinions and related research and credit opinions originate from sources Scope considers to be reliable and accurate. Scope does not, however, independently verify the reliability and accuracy of the information and data. Scope's ratings, rating reports, rating opinions, or related research and credit opinions are provided 'as is' without any representation or warranty of any kind. In no circumstance shall Scope or its directors, officers, employees and other representatives be liable to any party for any direct, indirect, incidental or other damages, expenses of any kind, or losses arising from any use of Scope's ratings, rating reports, rating opinions, related research or credit opinions. Ratings and other related credit opinions issued by Scope are, and have to be viewed by any party as, opinions on relative credit risk and not a statement of fact or recommendation to purchase, hold or sell securities. Past performance does not necessarily predict future results. Any report issued by Scope is not a prospectus or similar document related to a debt security or issuing entity. Scope issues credit ratings and related research and opinions with the understanding and expectation that parties using them will assess independently the suitability of each security for investment or transaction purposes. Scope's credit ratings address relative credit risk, they do not address other risks such as market, liquidity, legal, or volatility. The information and data included herein is protected by copyright and other laws. To reproduce, transmit, transfer, disseminate, translate, resell, or store for subsequent use for any such purpose the information and data contained herein, contact Scope Ratings GmbH at Lennéstraße 5, D-10785 Berlin.