

STRUCTURED FINANCE TRANSACTION PERFORMANCE REPORTING

ASSET CLASS

Leasing ABS

TRANSACTION NAME

Alba 11 SPV S.r.l ... ∨

TRANSACTION PROFILE

Transaction name Alba 11 SPV S.r.I

Issuer LEI 815600621108AAB95951

Asset class Leasing ABS

Closing date 25 June 2020

Country of assets Italy

Pool type Static

REPORT INFORMATION

Date of publication 23 November 2023

TRANSACTION OVERVIEW



Alba 11 SPV S.r.l



Notes profile

	Currency ¹	Coupon type¹	Frequency ¹	Spread/ Coupon¹	Outstand	ling balance¹	Credit enh	ancement¹
					Sep 2020	Sep 2023	Sep 2020	Sep 2023
01 44	EUD	F1 (*	014	0.700/	470 704 054		04.440/	100.000/
Class A1	EUR	Floating	3M	0.70%	478,731,254	0	61.41%	100.00%
Class A2	EUR	Floating	3M	0.85%	300,000,000	58,385,640	37.22%	88.77%
Class B	EUR	Floating	3M	1.35%	143,600,000	143,600,000	25.64%	61.16%
Class C	EUR	Floating	3M	1.85%	131,100,000	131,100,000	15.08%	35.96%
Class J	EUR	Floating	3M	2.00%	187,000,000	187,000,000	0.00%	0.00%

	Rating	Validity date
Class A1	WD (SF)	10 Mar 2023
Class A2	AAA (SF)	10 Mar 2023
Class B	A+ (SF)	10 Mar 2023
Class C	A- (SF)	10 Mar 2023

Counterparties

Entity role	Entity name	Rating	Validity date
Account bank	Citibank		
Arranger	Banca Akros		
Arranger	Banca Imi S.p.A.		
Arranger	Societe Generale S.A.	**	
Calculation agent	Securitisation Services S.p.A.		
Cash manager	Societe Generale S.A.	**	
Corporate services provider	Securitisation Services S.p.A.		
Issuer	Alba 11 Spv S.r.l.		
Originator	Alba Leasing S.p.A.	**	
Paying agent	Citibank		
Servicer	Alba Leasing S.p.A.	**	

² Source: EDW

¹ Source: Investor report

TRANSACTION OVERVIEW



Alba 11 SPV S.r.I



Portfolio profile

	Jun 2020	May 2021	Aug 2023
Outstanding portfolio balance ¹	1,247,827,248 EUR		514,757,652 EUR
Weighted average asset yield ²		2.24%	6.19%

Concentration

	May 2021		
	Share Region/Cit		
Top 1 region (borrower) ²	12.86%	Milano	

	Aug 2020	Aug 2023
	Share	Share
Top 1 obligor ¹	0.55%	0.88%
Top 10 obligor ¹	4.57%	6.14%
Top 100 obligor ¹	20.28%	24.90%

¹ Source: Investor report

² Source: EDW

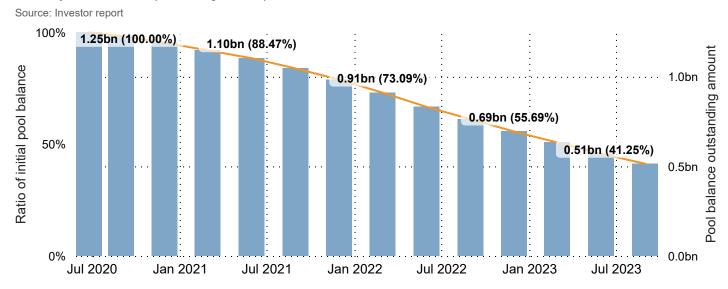
ASSET PERFORMANCE | DELINQUENCIES



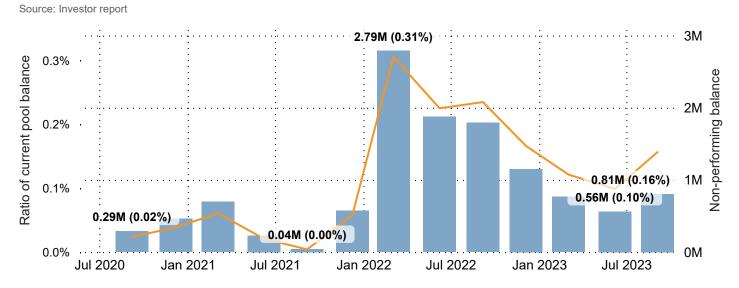
Alba 11 SPV S.r.l



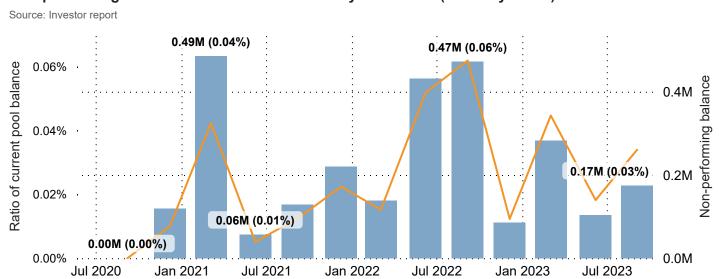
Asset pool balance (currency: EUR)



Non-performing balance due for more than 30 days in arrears (currency : EUR)



Non-performing balance due for more than 90 days in arrears (currency : EUR)



ASSET PERFORMANCE | DEFAULTS, RECOVERIES & PREPAYMENTS



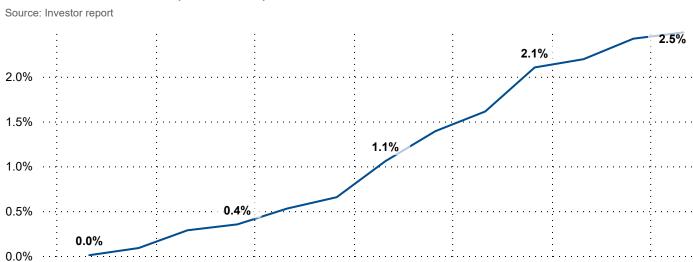
Alba 11 SPV S.r.I



Jan 2023

Jul 2023

Cumulative default ratio (default : 6M)



Jan 2022

Jul 2022

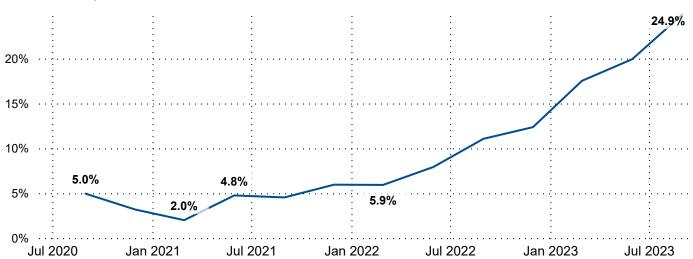
Cumulative recovery ratio (default: 6M)

Jan 2021

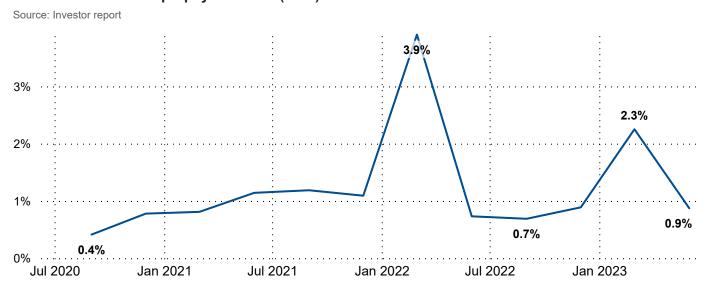
Jul 2021



Jul 2020



Annualised constant prepayment rate (CPR)



ASSET PERFORMANCE | DEFAULTS, RECOVERIES & PREPAYMENTS



Alba 11 SPV S.r.l



Annualised constant default ratio (CDR)



NOTES PERFORMANCE | NOTES RATING & METRICS

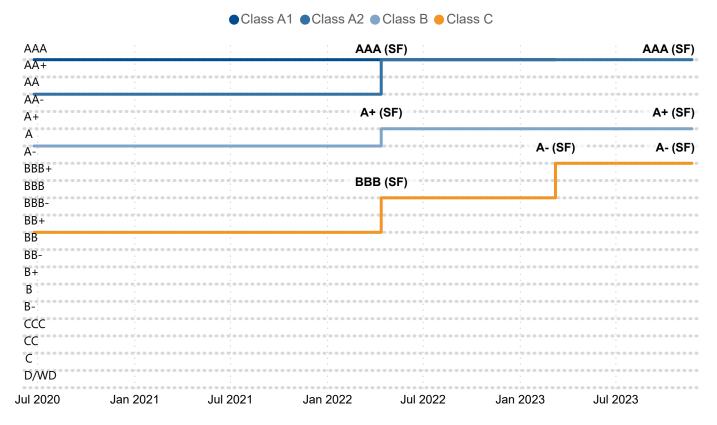


Alba 11 SPV S.r.l



Rating history

Source: Scope



	25 Jun 2020	14 Apr 2022	10 Mar 2023
Class A1	AAA (SF)	AAA (SF)	WD (SF)
Class A2	AA (SF)	AAA (SF)	AAA (SF)
Class B	A (SF)	A+ (SF)	A+ (SF)
Class C	BB+ (SF)	BBB (SF)	A- (SF)

NOTES PERFORMANCE | NOTES RATING & METRICS

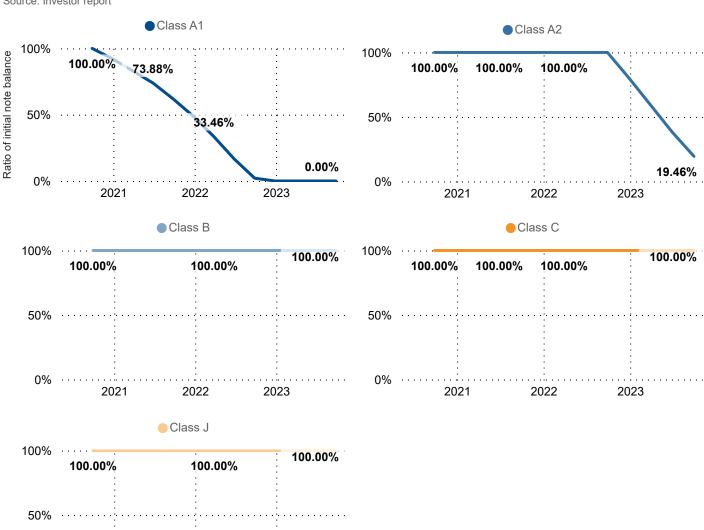


Alba 11 SPV S.r.l



Outstanding notes balance





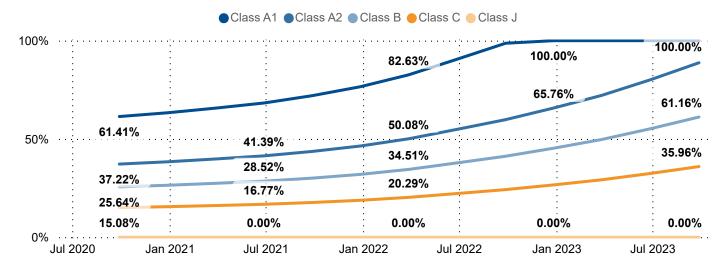
Credit enhancement

2021

2022

2023

Source: Investor report



NOTES PERFORMANCE | NOTES RATING & METRICS



Alba 11 SPV S.r.I



99.98%

Jan 2023

Jul 2023

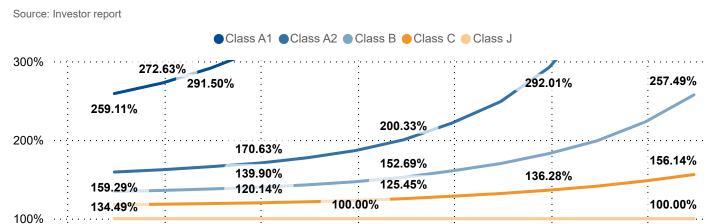
Jul 2022

Notes overcollateralisation

100.00%

Jan 2021

Jul 2020



Jan 2022

Jul 2021





Field name	Description
Credit enhancement	Either as per the investor report or computed as the ratio of (i) the sum of liabilitie's nominal, junior to the notes under consideration, to (ii) the sum of liabilitie's nominal.
Cumulative default ratio	Ratio of (i) the sum over periods of defaulted amounts since closing by (ii) the initial portfolio balance.
Cumulative recovery ratio	Ratio of (i) the sum of recovered amounts (as per the investor report definition) by (ii) the sum over periods of defaulted amounts.
Notes overcollateralisation	Ratio of (i) the sum of the aggregate loan balance and the reserve account by (ii) the sum of all note's nominal for those which are pari-passu or senior to the relevant note.
Outstanding notes balance	Relevant note current nominal amount.
Outstanding portfolio balance	Aggregate loan balances at the relevant date.



Scope Ratings GmbH

Headquarters Berlin	Frankfurt am Main	Paris

 Lennéstraße 5
 Neue Mainzer Straße 66-68
 10 avenue de Messine

 D-10785 Berlin
 D-60311 Frankfurt am Main
 FR-75008 Paris

 Phone +49 30 27891 0
 Phone +49 69 66 77 389 0
 Phone +33 6 6289 3512

Oslo Madrid Milan

Karenslyst allé 53 Paseo de la Castellana 141 Via Nino Bixio, 31 N-0279 Oslo E-28046 Madrid 20129 Milano MI Phone +47 21 09 38 35 Phone +34 91 572 67 11 Phone +39 02 30315 814

Scope Ratings UK Limited

52 Grosvenor Gardens London SW1W 0AU Phone +44 20 7824 5180

info@scoperatings.com www.scoperatings.com

Disclaimer

© 2023 Scope SE & Co. KGaA and all its subsidiaries including Scope Ratings GmbH, Scope Ratings UK Limited, Scope Fund Analysis GmbH, and Scope ESG Analysis GmbH (collectively, Scope). All rights reserved. The information and data supporting Scope's ratings, rating reports, rating opinions and related research and credit opinions originate from sources Scope considers to be reliable and accurate. Scope does not, however, independently verify the reliability and accuracy of the information and data. Scope's ratings, rating reports, rating opinions, or related research and credit opinions are provided 'as is' without any representation or warranty of any kind. In no circumstance shall Scope or its directors, officers, employees and other representatives be liable to any party for any direct, indirect, incidental or other damages, expenses of any kind, or losses arising from any use of Scope's ratings, rating reports, rating opinions, related research or credit opinions. Ratings and other related credit opinions issued by Scope are, and have to be viewed by any party as, opinions on relative credit risk and not a statement of fact or recommendation to purchase, hold or sell securities. Past performance does not necessarily predict future results. Any report issued by Scope is not a prospectus or similar document related to a debt security or issuing entity. Scope issues credit ratings and related research and opinions with the understanding and expectation that parties using them will assess independently the suitability of each security for investment or transaction purposes. Scope's credit ratings address relative credit risk, they do not address other risks such as market, liquidity, legal, or volatility. The information and data included herein is protected by copyright and other laws. To reproduce, transmit, transfer, disseminate, translate, resell, or store for subsequent use for any such purpose the information and data contained herein, contact Scope Ratings GmbH at Lennéstraße 5, D-10785 Berlin.