

STRUCTURED FINANCE TRANSACTION PERFORMANCE REPORTING

ASSET CLASS		
SME ABS	\sim	/
TRANSACTION NAME		
FCT Bpifrance SM	E 2020-1 丶	/
TRANSACTION PROFILE		
Transaction name	FCT Bpifrance SME 2020-1	
Issuer LEI	549300Q05CR26H4X5294	
Asset class	SME ABS	
Closing date	16 November 2020	
Country of assets	France	
Pool type	Replenishment	
REPORT INFORMATION		
Date of publication	28 January 2025	

15 January 2025

Last date of investor report

TRANSACTION OVERVIEW

FCT Bpifrance SME 2020-1

 \dots \checkmark

Notes profile

	Currency ¹	Coupon type¹	Frequency ¹	Spread/ Coupon¹	Outstanding balance ¹		5		ancement ¹
					Nov 2020	Dec 2024	Jan 2021	Dec 2024	
Class A	EUR	Fixed	3M	0.15%	1,551,700,000	2,383,395,683	22.50%	22.50%	
Class B	EUR	Fixed	3M	0.25%	450,500,000	691,873,395	0.01%	0.00%	
Parts residuelles	EUR	Fixed	3M		94,796	94,796	0.00%	0.00%	

Notes rating

	Rating	Validity date	
Class A	AAA (SF)	25 Nov 2020	

	Jan 2021	Dec 2024
Cash reserve outstanding ¹	4,188,256 EUR	5,300,000 EUR
Cash reserve target ¹	4,188,256 EUR	5,300,000 EUR

Counterparties

Entity role	Entity name	Rating	Validity date
Account bank	BNP Paribas	AA-	13 Dec 2024
Arranger	Bpifrance Financement		
Cash manager	France Titrisation		
Issuer	Fct Bpifrance Sme 2020-1		
Monitoring agent	France Titrisation		
Originator	Bpifrance Financement		
Paying agent	BNP Paribas	AA-	13 Dec 2024
Servicer	Bpifrance Financement		

² Source: EDW



¹ Source: Transaction report

TRANSACTION OVERVIEW

FCT Bpifrance SME 2020-1

Portfolio profile

	Jan 2021	Oct 2022	Dec 2024
Number of loans ¹	3,940 EUR	6,281 EUR	5,694 EUR
Outstanding portfolio balance1	1,999,946,096 EUR	3,075,665,658 EUR	3,072,686,745 EUR
Weighted average asset yield ¹	2.01%	1.92%	2.83%

Concentration

	Jan 2021		May 2021		Oct 2024		Dec 2024	
	Share	Geo/Business	Share	Geo/Business	Share	Geo/Business	Share	Geo/Business
Top 1 region (borrower) ¹	25.68%	lle-de-France	25.86%	lle-de-France	21.55%	lle-de-France	21.64%	lle-de-France
Top 1 sector ²			23.28%	(64.20) Activitie- s of holding comp- anies	5.08% (70.22) Business - and other managem- ent consultancy a- ctivities			

	Jan 2021	May 2021	Oct 2024	Dec 2024
	Share	Share	Share	Share
Top 1 obligor ¹	0.40%	0.40%	0.36%	0.36%
Top 10 obligor ¹	3.56%	3.55%	3.39%	3.38%
Top 100 obligor ²		22.93%	20.90%	



 $\dots \checkmark$

¹ Source: Transaction report

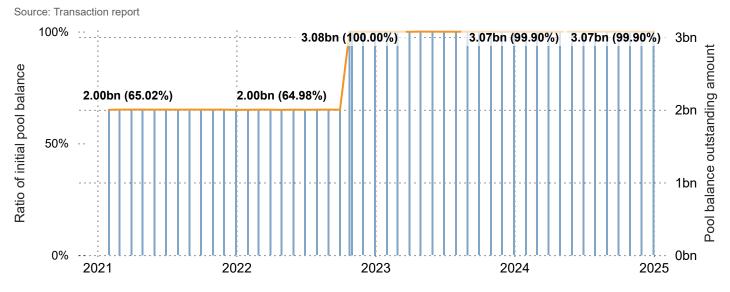
² Source: EDW

ASSET PERFORMANCE | DELINQUENCIES



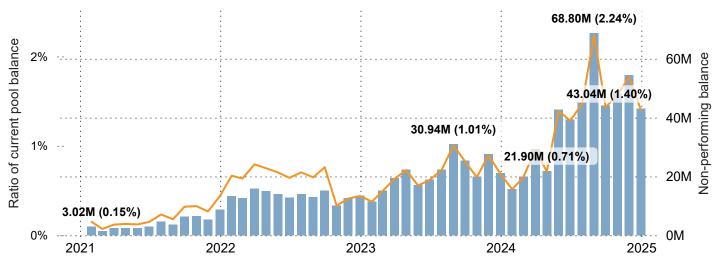
FCT Bpifrance SME 2020-1

Asset pool balance (currency : EUR)



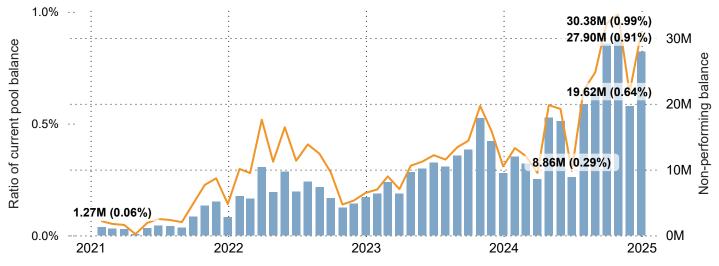
Non-performing balance due for more than 30 days in arrears (currency : EUR)

Source: Transaction report



Non-performing balance due for more than 90 days in arrears (currency : EUR)

Source: Transaction report



Scope Credit Analysis | Page 3

ASSET PERFORMANCE | DEFAULTS, RECOVERIES & PREPAYMENTS

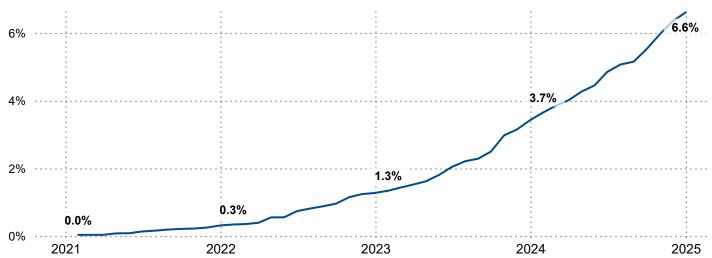




. . .

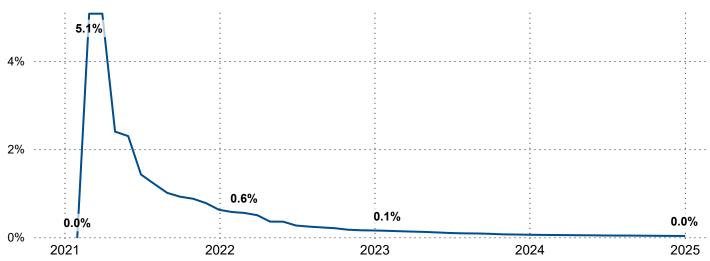
Cumulative default ratio (default : 6M)





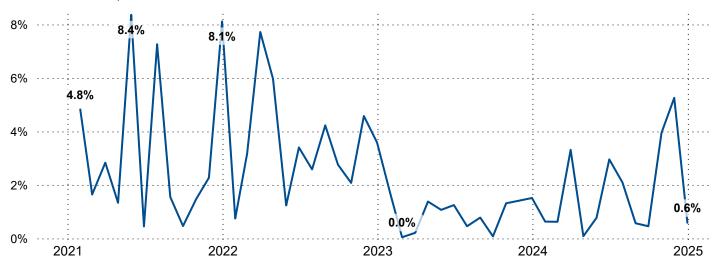
Cumulative recovery ratio (default : 6M)

Source: Transaction report



Annualised constant prepayment rate (CPR)

Source: Transaction report



ASSET PERFORMANCE | DEFAULTS, RECOVERIES & PREPAYMENTS

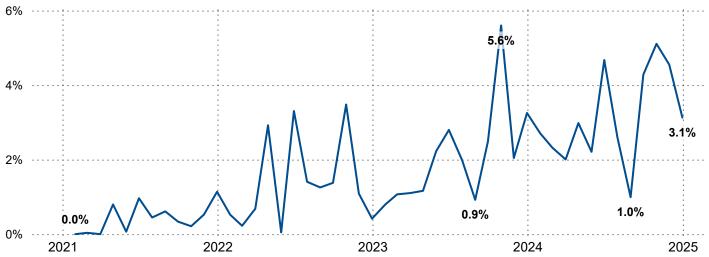


. . .

FCT Bpifrance SME 2020-1

Annualised constant default ratio (CDR)

Source: Transaction report



NOTES PERFORMANCE | NOTES RATING & METRICS

FCT Bpifrance SME 2020-1



 $\dots \checkmark$

Rating history

Source: Scope

AAA (SF)				Class A : AAA (SF)
AA+ (SF)				
AA (SF)	· • • • • • • • • • • • • • • • • • • •	•••••••••••••••••••••••••••••••••••••••	• • • • • • • • • • • • • • • • • • •	• • • • • • • • • • • • • • • • • • •
AA- (SF)	· • • • • • • • • • • • • • • • • • • •	· · · · · · · · · · · · · · · · · · ·	· · · · · · · · · · · · · · · · · · ·	•••••••••••••••••••••••••••••••••••••••
A+ (SF)				• • • • • • • • • • • • • • • • • • • •
A (SF)				••••••
A- (SF)	• • • • • • • • • • • • • • • • • • • •	••••••••••••••••	• • • • • • • • • • • • • • • • • • • •	•••••••••••••••••••••••••••••••••••••••
BBB+ (SF)				••••••
BBB (SF)				• • • • • • • • • • • • • • • • • • •
BBB- (SF)	· · · · · · · · · · · · · · · · · · ·			•••••
BB+ (SF)				••••••
BB (SF)			· · · · · · · · · · · · · · · · · · ·	
				: :
BB- (SF)				
B+ (SF)			:	:
B (SF)	:	:	<u>:</u>	:
B- (SF)	:		:	:
CCC (SF)	· · · · · · · · · · · · · · · · · · ·		· · · · · · · · · · · · · · · · · · ·	· · · · · · · · · · · · · · · · · · ·
CC (SF)	· • • • • • • • • • • • • • • • • • • •	•••••••••••••••••	· • • • • • • • • • • • • • • • • • • •	•••••••••••••••••••••••••••••••••••••••
C (SF)	· · · · · · · · · · · · · · · · · · ·	· • • • • • • • • • • • • • • • • • • •	· • • • • • • • • • • • • • • • • • • •	• • • • • • • • • • • • • • • • • • •
D (SF)/WD (SF)		••••••••••••••	•••••••••••••••••••••••••••••••••••••••	•••••••••••••••••••••••••••••••••••••••
2021	2022	2023	2024	2025

Class A

	16 Nov 2020	25 Nov 2020
Class A	AAA (SF)	AAA (SF)

NOTES PERFORMANCE | NOTES RATING & METRICS

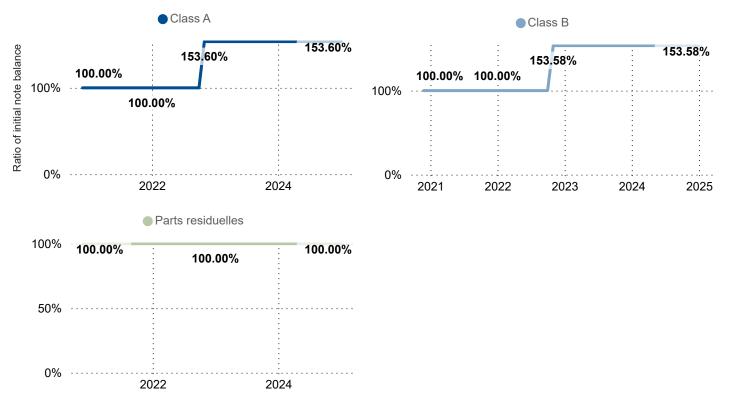
FCT Bpifrance SME 2020-1



. . .

Outstanding notes balance

Source: Transaction report



Credit enhancement

Source: Transaction report

●Class A ●Class B ● Parts residuelles

2004	22.50%		22.50%	22.50%			22.50%
20% ·				:			
15% ·							· · · · · · · · · · · · · · · · · · ·
-							• • •
10% ·							
5% ·							
	0.01%	0.00%	0.01%	0.00%	0.00%	0.00%	0.00%
0% ·	2021		2022	2023		2024	2025

NOTES PERFORMANCE | NOTES RATING & METRICS

FCT Bpifrance SME 2020-1



 $\dots \lor$

Notes overcollateralisation

Source: Transaction report

Class A Class B Parts residuelles

140% ···	129.31%		·····		
120%	129.16%		128.92%		129.14%
100% ···	100.22% 100.21%	, <u> </u>	99.92% 99.94% — 100.18% ——		
	100.10%	•	99.92%	•	100.09%
80% ···	· · · · · · · · · · · · · · · · · · ·				
60%		· · · · · · · · · · · · · · · · · · ·			
00,0				•	
	2021	2022	2023	2024	2025



FCT Bpifrance SME 2020-1



. . .

The transaction was upsized from EUR 2,002m at closing to EUR 3,075m in November 2022. In addition, the revolving period has been extended three times since closing (twice in 2022 and more recently in May 2024), ultimately extending the period to December 2025.

All defaulted loans to date have been repurchased by Bpifrance. The outstanding defaulted loan amount is 0.00 EUR.

Field name	Description
Credit enhancement	Either as per the investor report or computed as the ratio of (i) the sum of those liabilities' nominal value which rank junior to the notes under consideration, and (ii) the sum of all liabilities' nominal value.
Cumulative default ratio	Ratio of (i) the sum of defaulted amounts since closing and (ii) the initial portfolio balance.
Cumulative recovery ratio	Ratio of (i) the sum of recovered amounts (as per the investor report definition) and (ii) the sum of defaulted amounts since closing.
Notes overcollateralisation	Ratio of (i) the sum of the aggregate loan balance and the reserve account's balance and (ii) the sum of the relevant notes' and all those notes' nominal value which rank pari-passu or senior to the relevant note.
Outstanding notes balance	The relevant note's nominal value at the relevant date.
Outstanding portfolio balance	Aggregate loan balance at the relevant date.



Scope Ratings GmbH

Headquarters Berlin	Frankfurt am Main	Paris
Lennéstraße 5	Neue Mainzer Straße 66-68	10 avenue de Messine
D-10785 Berlin	D-60311 Frankfurt am Main	FR-75008 Paris
Phone +49 30 27891 0	Phone +49 69 66 77 389 0	Phone +33 6 6289 3512
Oslo	Madrid	Milan
Karenslyst allé 53	Paseo de la Castellana 141	Via Nino Bixio, 31
N-0279 Oslo	E-28046 Madrid	20129 Milano MI
Phone +47 21 09 38 35	Phone +34 91 572 67 11	Phone +39 02 30315 814

Scope Ratings UK Limited

52 Grosvenor Gardens London SW1W 0AU Phone +44 20 7824 5180

info@scoperatings.com www.scoperatings.com

Disclaimer

© 2025 Scope SE & Co. KGaA and all its subsidiaries including Scope Ratings GmbH, Scope Ratings UK Limited, Scope Fund Analysis GmbH, and Scope ESG Analysis GmbH (collectively, Scope). All rights reserved. The information and data supporting Scope's ratings, rating reports, rating opinions and related research and credit opinions originate from sources Scope considers to be reliable and accurate. Scope does not, however, independently verify the reliability and accuracy of the information and data. Scope's ratings, rating reports, rating opinions, or related research and credit opinions are provided 'as is' without any representation or warranty of any kind. In no circumstance shall Scope or its directors, officers, employees and other representatives be liable to any party for any direct, indirect, incidental or other damages, expenses of any kind, or losses arising from any use of Scope's ratings, rating reports, rating opinions, related research or credit opinions. Ratings and other related credit opinions issued by Scope are, and have to be viewed by any party as, opinions on relative credit risk and not a statement of fact or recommendation to purchase, hold or sell securities. Past performance does not necessarily predict future results. Any report issued by Scope is not a prospectus or similar document related to a debt security or issuing entity. Scope issues credit ratings and related research and opinions with the understanding and expectation that parties using them will assess independently the suitability of each security for investment or transaction purposes. Scope's credit ratings address relative credit risk, they do not address other risks such as market, liquidity, legal, or volatility. The information and data included herein is protected by copyright and other laws. To reproduce, transmit, transfer, disseminate, translate, resell, or store for subsequent use for any such purpose the information and data contained herein, contact Scope Ratings GmbH at Lennéstraße 5, D-10785 Berlin.