

STRUCTURED FINANCE TRANSACTION PERFORMANCE REPORTING

ASSET CLASS

RMBS ~

TRANSACTION NAME

Fondo de Titulizacion, RMBS Prado VII... ✓

TRANSACTION PROFILE

Transaction name Fondo de Titulizacion, RMBS Prado VIII

Issuer LEI 9845004D4A4ADAD96926

Asset class RMBS

Closing date 6 May 2021

Country of assets Spain

Pool type Static

REPORT INFORMATION

Date of publication 10 January 2024

Last date of investor report 15 December 2023

TRANSACTION OVERVIEW



Fondo de Titulizacion, RMBS Prado VIII



Notes profile

	Currency ¹	Coupon type¹	Frequency ¹	Spread/ Coupon¹	Outstand	ding balance¹	Credit enha	ancement¹
					May 2021	Dec 2023	Sep 2021	Dec 2023
Class A	EUR	Floating	3M	0.70%	382,000,000	259,726,155	35.02%	43.01%
Class B	EUR	Floating	3M	0.80%	26,400,000	26,400,000	21.37%	26.24%
Class C	EUR	Floating	3M	0.90%	21,600,000	21,600,000	17.51%	21.50%
Class Z	EUR	Floating	3M	0.10%	50,000,000	50,000,000	26.09%	32.04%

	Rating	Validity date
Class A	AAA (SF)	13 Dec 2023
Class Z	AA+ (SF)	13 Dec 2023
Class B	A- (SF)	13 Dec 2023

Counterparties

Entity role	Entity name	Rating	Validity date
Account bank	Banco Santander S.A.	**	
Arranger	Banco Santander S.A.	**	
Arranger	BNP Paribas	**	
Bus facilitator	Banco Santander S.A.	**	
Cap counterparty	BNP Paribas	**	
Issuer	Fondo De Titulizacion Rmbs Prado Viii		
Originator	Union De Creditos Inmobiliarios S.A.		
Paying agent	BNP Paribas	**	
Servicer	Union De Creditos Inmobiliarios S.A.		

2 Source: EDW

¹ Source: Investor report

TRANSACTION OVERVIEW



Fondo de Titulizacion, RMBS Prado VIII



Portfolio profile

	May 2021	Sep 2021	Dec 2023
Outstanding portfolio balance ¹	480,000,041 EUR		357,726,136 EUR
Weighted average asset yield1		2.00%	3.74%

Concentration

		Sep 2021	Dec 2023		
	Share	Region/City	Share	Region/City	
Top 1 region (borrower) ¹	27.43%	Comunidad de Madrid	38.74%	Cataluña	

	Sep 2021	Dec 2023
	Share	Share
Top 1 obligor ¹	0.14%	0.16%
Top 10 obligor ²	1.25%	1.41%
Top 100 obligor ²	8.85%	10.02%

¹ Source: Investor report

2 Source: EDW

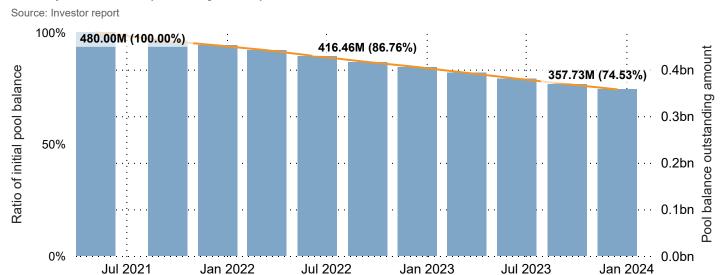
ASSET PERFORMANCE | DELINQUENCIES



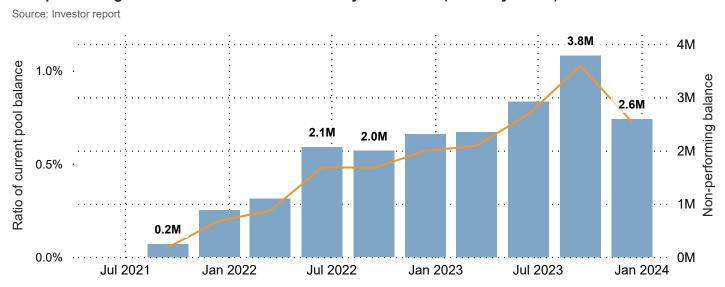
Fondo de Titulizacion, RMBS Prado VIII



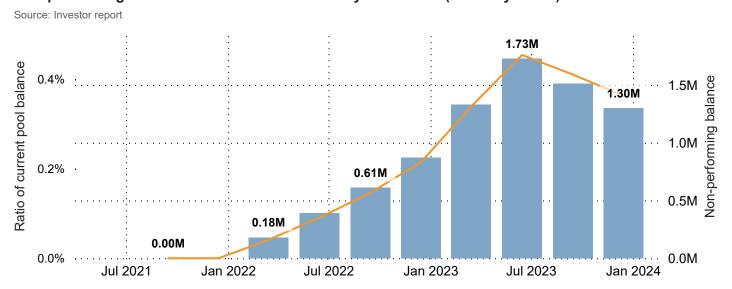
Asset pool balance (currency: EUR)



Non-performing balance due for more than 30 days in arrears (currency: EUR)



Non-performing balance due for more than 90 days in arrears (currency : EUR)



ASSET PERFORMANCE | DEFAULTS, RECOVERIES & PREPAYMENTS

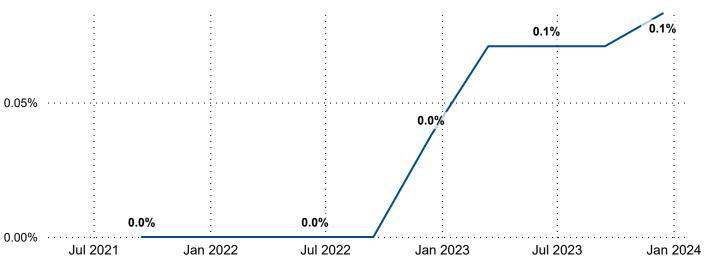


Fondo de Titulizacion, RMBS Prado VIII



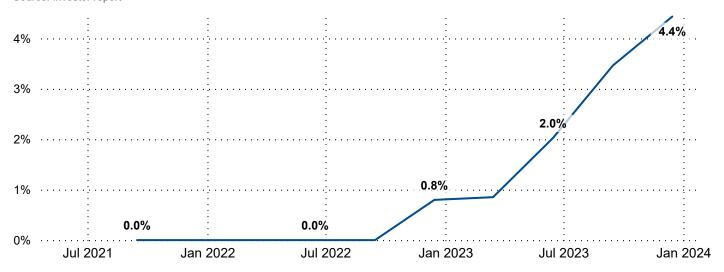
Cumulative default ratio (default : 3M)





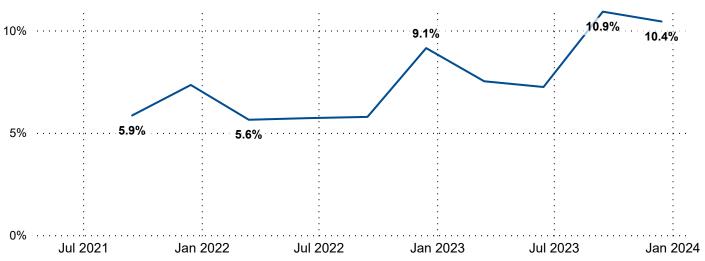
Cumulative recovery ratio (default : 3M)





Annualised constant prepayment rate (CPR)





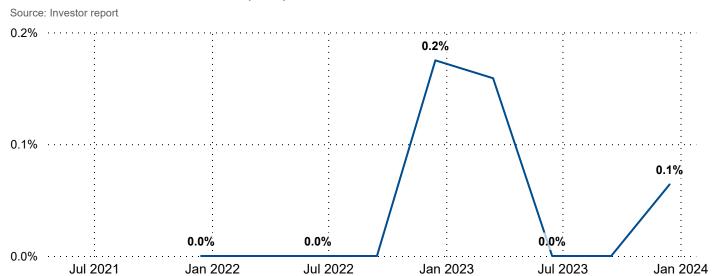
ASSET PERFORMANCE | DEFAULTS, RECOVERIES & PREPAYMENTS



Fondo de Titulizacion, RMBS Prado VIII



Annualised constant default ratio (CDR)



NOTES PERFORMANCE | NOTES RATING & METRICS

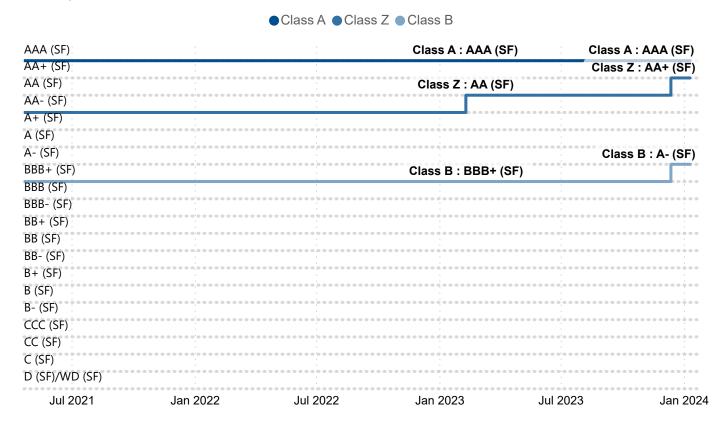


Fondo de Titulizacion, RMBS Prado VIII



Rating history

Source: Scope



	19 Apr 2021	06 May 2021	10 Feb 2023	13 Dec 2023
Class A	AAA (SF)	AAA (SF)	AAA (SF)	AAA (SF)
Class Z	AA- (SF)	AA- (SF)	AA (SF)	AA+ (SF)
Class B	BBB+ (SF)	BBB+ (SF)	BBB+ (SF)	A- (SF)

NOTES PERFORMANCE | NOTES RATING & METRICS




Fondo de Titulizacion, RMBS Prado VIII



Outstanding notes balance





Credit enhancement

Source: Investor report Class A Class Z Class B Class C 37.22% 43.01% 38.92% 32.04% 28.99% 35.02% 30% 26.24% 23.75% 22.71% 21.50% 26.09% 19.46% 20% 21.37% 17.51% 10% 0% Jul 2021 Jan 2022 Jul 2022 Jan 2023 Jul 2023 Jan 2024

NOTES PERFORMANCE | **NOTES RATING & METRICS**

113.84%

107.01%

100%

Jul 2021



102.00%

Jan 2024

Fondo de Titulizacion, RMBS Prado VIII

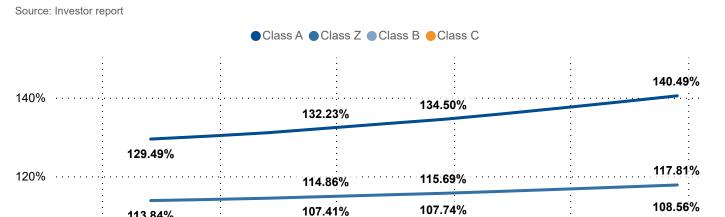
Jan 2022



102.00%

Jul 2023

Notes overcollateralisation



102.00%

Jan 2023

102.00%

Jul 2022



NOTE ON THE TRANSACTION & GLOSSARY



Fondo de Titulizacion, RMBS Prado VIII

... ∨

Note on the transaction

-

Field name	Description
Credit enhancement	Either as per the investor report or computed as the ratio of (i) the sum of liabilitie's nominal, junior to the notes under consideration, to (ii) the sum of liabilitie's nominal.
Cumulative default ratio	Ratio of (i) the sum over periods of defaulted amounts since closing by (ii) the initial portfolio balance.
Cumulative recovery ratio	Ratio of (i) the sum of recovered amounts (as per the investor report definition) by (ii) the sum over periods of defaulted amounts.
Notes overcollateralisation	Ratio of (i) the sum of the aggregate loan balance and the reserve account by (ii) the sum of all note's nominal for those which are pari-passu or senior to the relevant note.
Outstanding notes balance	Relevant note current nominal amount.
Outstanding portfolio balance	Aggregate loan balances at the relevant date.



Scope Ratings GmbH

Headquarters Berlin	Frankfurt am Main	Paris
Lennéstraße 5	Neue Mainzer Straße 66-68	10 avenue de Messine
D-10785 Berlin	D-60311 Frankfurt am Main	FR-75008 Paris
Phone +49 30 27891 0	Phone +49 69 66 77 389 0	Phone +33 6 6289 3512

Oslo	Madrid	Milan
Karenslyst allé 53	Paseo de la Castellana 141	Via Nino Bixio, 31
N-0279 Oslo	E-28046 Madrid	20129 Milano MI
Phone +47 21 09 38 35	Phone +34 91 572 67 11	Phone +39 02 30315 814

Scope Ratings UK Limited

52 Grosvenor Gardens London SW1W 0AU Phone +44 20 7824 5180

info@scoperatings.com www.scoperatings.com

Disclaimer

© 2023 Scope SE & Co. KGaA and all its subsidiaries including Scope Ratings GmbH, Scope Ratings UK Limited, Scope Fund Analysis GmbH, and Scope ESG Analysis GmbH (collectively, Scope). All rights reserved. The information and data supporting Scope's ratings, rating reports, rating opinions and related research and credit opinions originate from sources Scope considers to be reliable and accurate. Scope does not, however, independently verify the reliability and accuracy of the information and data. Scope's ratings, rating reports, rating opinions, or related research and credit opinions are provided 'as is' without any representation or warranty of any kind. In no circumstance shall Scope or its directors, officers, employees and other representatives be liable to any party for any direct, indirect, incidental or other damages, expenses of any kind, or losses arising from any use of Scope's ratings, rating reports, rating opinions, related research or credit opinions. Ratings and other related credit opinions issued by Scope are, and have to be viewed by any party as, opinions on relative credit risk and not a statement of fact or recommendation to purchase, hold or sell securities. Past performance does not necessarily predict future results. Any report issued by Scope is not a prospectus or similar document related to a debt security or issuing entity. Scope issues credit ratings and related research and opinions with the understanding and expectation that parties using them will assess independently the suitability of each security for investment or transaction purposes. Scope's credit ratings address relative credit risk, they do not address other risks such as market, liquidity, legal, or volatility. The information and data included herein is protected by copyright and other laws. To reproduce, transmit, transfer, disseminate, translate, resell, or store for subsequent use for any such purpose the information and data contained herein, contact Scope Ratings GmbH at Lennéstraße 5, D-10785 Berlin.