

STRUCTURED FINANCE TRANSACTION PERFORMANCE REPORTING

ASSET CLASS

Consumer ABS

TRANSACTION NAME

Eridano II SPV Srl

TRANSACTION PROFILE

Transaction name Eridano II SPV Srl

Issuer LEI 815600719ED7576EA551

Asset class Consumer ABS

Closing date 19 December 2019

Country of assets Italy

Pool type Static

REPORT INFORMATION

Date of publication 12 August 2024

Last date of investor report 29 July 2024

TRANSACTION OVERVIEW



Eridano II SPV Srl



Notes profile

	Currency ¹	Coupon type¹	Frequency ¹	Spread/ Coupon¹	Outstandi	ing balance¹	Credit enha	incement¹
					Oct 2020	Jul 2024	Nov 2020	Jul 2024
Class A	EUR	Floating	1M	0.80%	324,700,000	39,346,622	25.63%	73.46%
Class B	EUR	Floating	1M	3.00%	25,400,000	25,400,000	19.65%	56.33%
Class C	EUR	Fixed	1M	6.00%	83,520,000	83,520,000	0.00%	0.00%

	Rating	Validity date
Class A	AAA (SF)	26 Jun 2024
Class B	AA- (SF)	26 Jun 2024

Counterparties

Entity role	Entity name	Rating	Validity date
Account bank	BNP Paribas Securities Services		
Arranger	Banca Imi S.p.A.		
Arranger	Societe Generale S.A.	**	
Back up servicer	Quinservizi S.p.A.		
Calculation agent	Securitisation Services S.p.A.		
Corporate services provider	Securitisation Services S.p.A.		
Issuer	Eridano li Spv S.r.l.		
Originator	Vivibanca S.p.A.		
Paying agent	BNP Paribas Securities Services		
Servicer	Vivibanca S.p.A.		
Swap counterparty IR	Societe Generale S.A.	**	

² Source: EDW

¹ Source: Transaction report

TRANSACTION OVERVIEW



Eridano II SPV Srl



Portfolio profile

	Dec 2019	Apr 2021	Apr 2024	Jun 2024
Outstanding portfolio balance ¹	362,805,680 EUR	323,993,256 EUR	91,971,684 EUR	81,916,058 EUR
Weighted average asset yield ²		6.48%	6.55%	

Concentration

	C	Oct 2020	Jun 2024		
	Share	Geo/Business	Share	Geo/Business	
Top 1 region (borrower) ¹	68.38%	Lazio	76.57%	Lazio	

	Apr 2021	Apr 2024
	Share	Share
Top 1 obligor ²	0.02%	0.06%
Top 10 obligor ²	0.22%	0.49%
Top 100 obligor ²	1.79%	3.89%

¹ Source: Transaction report

² Source: EDW

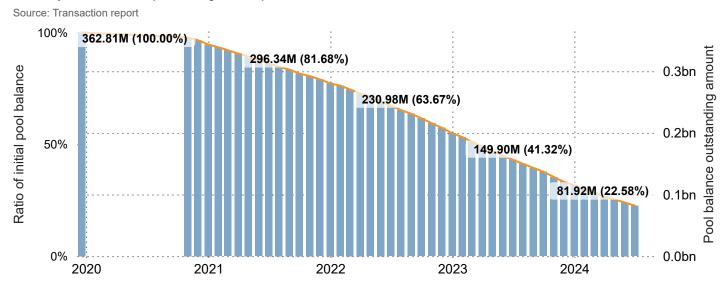
ASSET PERFORMANCE | DELINQUENCIES



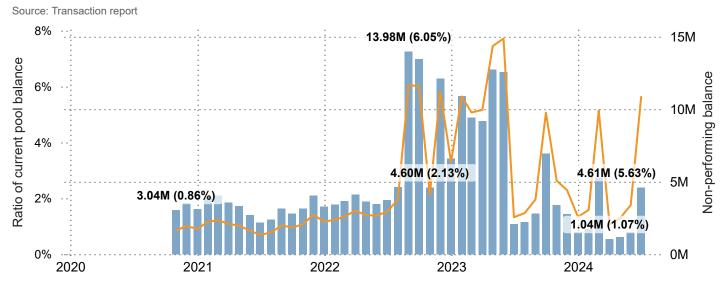
Eridano II SPV Srl



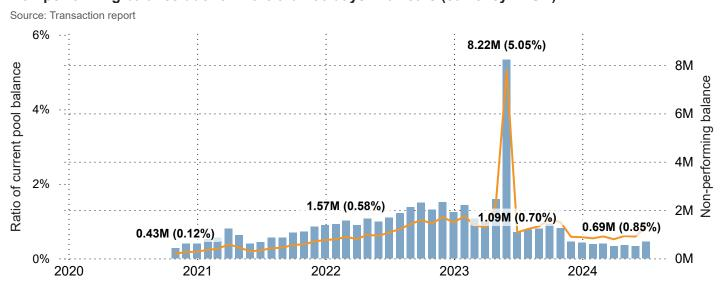
Asset pool balance (currency : EUR)



Non-performing balance due for more than 30 days in arrears (currency : EUR)



Non-performing balance due for more than 90 days in arrears (currency : EUR)



ASSET PERFORMANCE | DEFAULTS, RECOVERIES & PREPAYMENTS

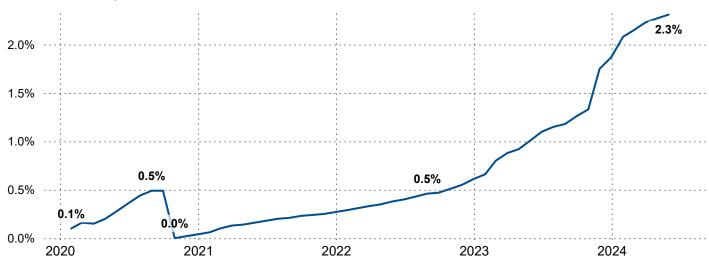


Eridano II SPV Srl

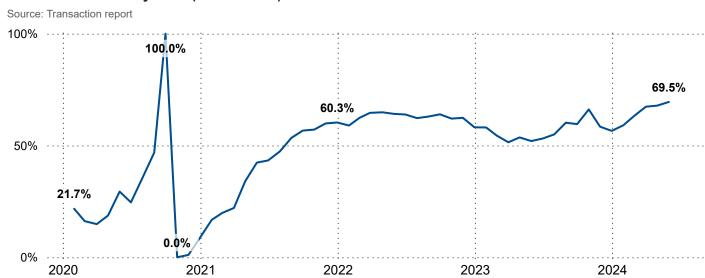


Cumulative default ratio (default: 8M)

Source: Transaction report



Cumulative recovery ratio (default: 8M)



Annualised constant prepayment rate (CPR)

Source: Transaction report

40%

30%

20%

4.5%

2020

2021

2022

2023

2024

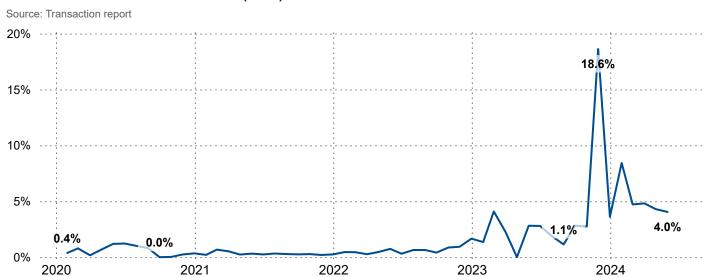
ASSET PERFORMANCE | DEFAULTS, RECOVERIES & PREPAYMENTS



Eridano II SPV Srl



Annualised constant default ratio (CDR)



NOTES PERFORMANCE | NOTES RATING & METRICS

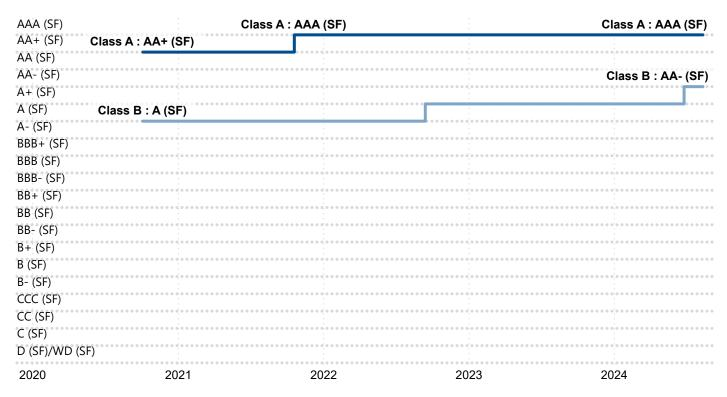


Eridano II SPV Srl



Rating history

Source: Scope



	05 Oct 2020	21 Oct 2020	21 Oct 2021	15 Sep 2022	26 Jun 2024
Class A	AA+ (SF)	AA+ (SF)	AAA (SF)	AAA (SF)	AAA (SF)
Class B	A (SF)	A (SF)	A (SF)	A+ (SF)	AA- (SF)

NOTES PERFORMANCE | NOTES RATING & METRICS



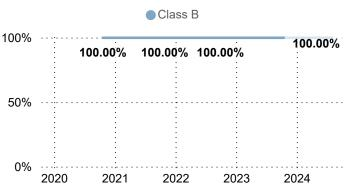
Eridano II SPV Srl

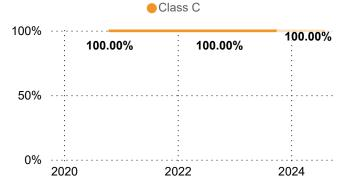


Outstanding notes balance

Source: Transaction report







Credit enhancement

Source: Transaction report



NOTES PERFORMANCE | NOTES RATING & METRICS



Eridano II SPV Srl

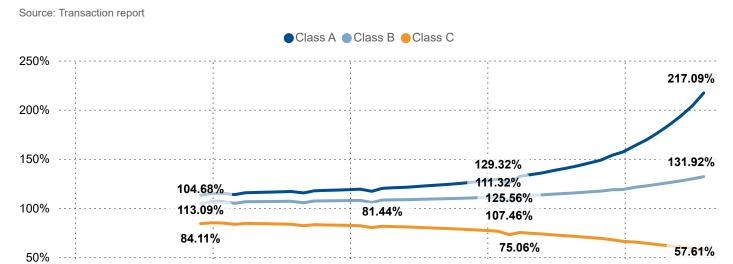


2024

Notes overcollateralisation

2020

2021



2022

2023



REMARKS ON THE TRANSACTION & GLOSSARY



Eridano II SPV Srl



Remarks on the transaction

The transaction is a true-sale securitisation of a EUR 362.8m portfolio of Italian payroll-deductible loans. ('cessione del quinto dello stipendio' or CQS4). Part of the loans included in the portfolio are originated by Vivibanca while another portion has been acquired from Legion, a former securitisation vehicle. The consolidation phase was concluded in October 2020. Relevant performance is shown after that consolidation phase and the asset performance information before that period pertains to the old portfolio reporting.

Field name	Description
Credit enhancement	Either as per the investor report or computed as the ratio of (i) the sum of those liabilities' nominal value which rank junior to the notes under consideration, and (ii) the sum of all liabilities' nominal value.
Cumulative default ratio	Ratio of (i) the sum of defaulted amounts since closing and (ii) the initial portfolio balance.
Cumulative recovery ratio	Ratio of (i) the sum of recovered amounts (as per the investor report definition) and (ii) the sum of defaulted amounts since closing.
Notes overcollateralisation	Ratio of (i) the sum of the aggregate loan balance and the reserve account's balance and (ii) the sum of the relevant notes' and all those notes' nominal value which rank pari-passu or senior to the relevant note.
Outstanding notes balance	The relevant note's nominal value at the relevant date.
Outstanding portfolio balance	Aggregate loan balance at the relevant date.



Scope Ratings GmbH

Headquarters Berlin	Frankfurt am Main	Paris	
Lennéstraße 5	Neue Mainzer Straße 66-68	10 avenue de Messine	
D-10785 Berlin	D-60311 Frankfurt am Main	FR-75008 Paris	
Phone +49 30 27891 0	Phone +49 69 66 77 389 0	Phone +33 6 6289 3512	

Oslo	Madrid	Milan
Karenslyst allé 53	Paseo de la Castellana 141	Via Nino Bixio, 31
N-0279 Oslo	E-28046 Madrid	20129 Milano MI
Phone +47 21 09 38 35	Phone +34 91 572 67 11	Phone +39 02 30315 814

Scope Ratings UK Limited

52 Grosvenor Gardens London SW1W 0AU Phone +44 20 7824 5180

info@scoperatings.com www.scoperatings.com

Disclaimer

© 2024 Scope SE & Co. KGaA and all its subsidiaries including Scope Ratings GmbH, Scope Ratings UK Limited, Scope Fund Analysis GmbH, and Scope ESG Analysis GmbH (collectively, Scope). All rights reserved. The information and data supporting Scope's ratings, rating reports, rating opinions and related research and credit opinions originate from sources Scope considers to be reliable and accurate. Scope does not, however, independently verify the reliability and accuracy of the information and data. Scope's ratings, rating reports, rating opinions, or related research and credit opinions are provided 'as is' without any representation or warranty of any kind. In no circumstance shall Scope or its directors, officers, employees and other representatives be liable to any party for any direct, indirect, incidental or other damages, expenses of any kind, or losses arising from any use of Scope's ratings, rating reports, rating opinions, related research or credit opinions. Ratings and other related credit opinions issued by Scope are, and have to be viewed by any party as, opinions on relative credit risk and not a statement of fact or recommendation to purchase, hold or sell securities. Past performance does not necessarily predict future results. Any report issued by Scope is not a prospectus or similar document related to a debt security or issuing entity. Scope issues credit ratings and related research and opinions with the understanding and expectation that parties using them will assess independently the suitability of each security for investment or transaction purposes. Scope's credit ratings address relative credit risk, they do not address other risks such as market, liquidity, legal, or volatility. The information and data included herein is protected by copyright and other laws. To reproduce, transmit, transfer, disseminate, translate, resell, or store for subsequent use for any such purpose the information and data contained herein, contact Scope Ratings GmbH at Lennéstraße 5, D-10785 Berlin.