

STRUCTURED FINANCE TRANSACTION PERFORMANCE REPORTING

ASSET CLASS

Consumer ABS

TRANSACTION NAME

Marzio Finance S.r.I. - Series 12-2023 ... ∨

TRANSACTION PROFILE

Transaction name Marzio Finance S.r.l. - Series 12-2023

Issuer LEI 8156009FC13322D4B035

Asset class Consumer ABS

Closing date 28 September 2023

Country of assets Italy

Pool type Static

REPORT INFORMATION

Date of publication 9 July 2024

Last date of investor report 1 July 2024

TRANSACTION OVERVIEW



Marzio Finance S.r.I. - Series 12-2023



Notes profile

	Currency ¹	Coupon type¹	Frequency ¹	Spread/ Coupon¹	Outstand	ling balance¹	Credit enha	ancement¹
					Sep 2023	Jun 2024	Oct 2023	Jun 2024
Class A	EUR	Floating	1M	1.09%	290,200,000	232,335,490	19.35%	22.63%
Class J	EUR	Variable	1M		67,953,000	67,953,000	0.00%	0.00%

	Rating	Validity date
Class A	AAA (SF)	28 Sep 2023

Counterparties

Entity role	Entity name	Rating	Validity date
Arranger	Ibl Istituto Bancario Del Lavoro S.p.A.	BBB	10 Jun 2024
Arranger	Unicredit Bank A.G.	**	
Back up servicer	Zenith Service S.p.A.		
Calculation agent	Ibl Istituto Bancario Del Lavoro S.p.A.	BBB	10 Jun 2024
Cash manager	Ibl Istituto Bancario Del Lavoro S.p.A.	BBB	10 Jun 2024
Corporate services provider	Ibl Istituto Bancario Del Lavoro S.p.A.	BBB	10 Jun 2024
Issuer	Marzio Finance S.r.l.		
Originator	Ibl Istituto Bancario Del Lavoro S.p.A.	BBB	10 Jun 2024
Paying agent	Citibank N.A. (London Branch)		
Special servicer	Ibl Istituto Bancario Del Lavoro S.p.A.	BBB	10 Jun 2024
Swap counterparty IR	Credit Agricole Corporate And Investment Bank		

² Source: EDW

¹ Source: Transaction report

TRANSACTION OVERVIEW



Marzio Finance S.r.I. - Series 12-2023



Portfolio profile

	Aug 2023	Sep 2023	Apr 2024	May 2024
Outstanding portfolio balance ¹		343,063,466 EUR	299,663,637 EUR	292,984,757 EUR
Weighted average asset yield ²	5.57%	5.56%	5.54%	

Concentration

	C	Oct 2023	May 2024		
	Share	Geo/Business	Share	Geo/Business	
Top 1 region (employer) ¹	20.69%	Lazio	20.75%	Lazio	

	Aug 2023	Apr 2024
	Share	Share
Top 1 obligor ²	0.02%	0.02%
Top 10 obligor ²	0.17%	0.18%
Top 100 obligor ²	1.48%	1.59%

¹ Source: Transaction report

² Source: EDW

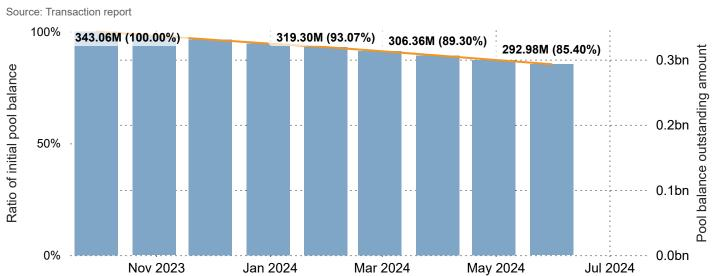
ASSET PERFORMANCE | DELINQUENCIES



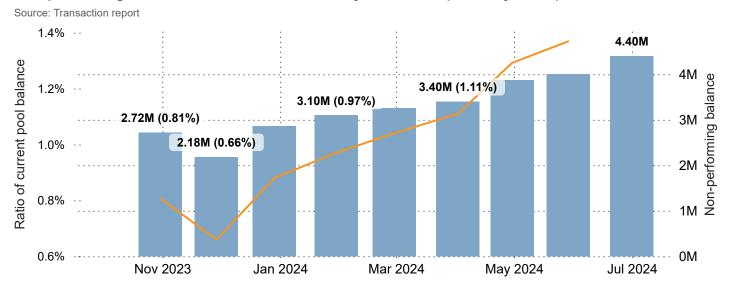
Marzio Finance S.r.I. - Series 12-2023



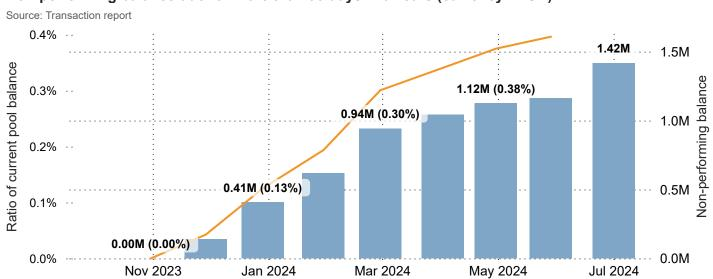
Asset pool balance (currency: EUR)



Non-performing balance due for more than 30 days in arrears (currency : EUR)



Non-performing balance due for more than 90 days in arrears (currency : EUR)



ASSET PERFORMANCE | DEFAULTS, RECOVERIES & PREPAYMENTS



Marzio Finance S.r.I. - Series 12-2023



Cumulative default ratio (default: 8M)



Cumulative recovery ratio (default: 8M)



Annualised constant prepayment rate (CPR)



ASSET PERFORMANCE | DEFAULTS, RECOVERIES & PREPAYMENTS



Marzio Finance S.r.I. - Series 12-2023



Annualised constant default ratio (CDR)



NOTES PERFORMANCE | NOTES RATING & METRICS



Marzio Finance S.r.I. - Series 12-2023

... ∨

Rating history

Source: Scope

Class A

AAA (SF)			C	ass A : AAA (SF)
AA+ (SF)				:
AA (SF)	:	:	:	:
AA- (SF)	······································	:	· · · · · · · · · · · · · · · · · · ·	:
A+ (SF)	· · · · · · · · · · · · · · · · · · ·	:	:	:
A (SF)	· · · · · · · · · · · · · · · · · · ·	:	:	:
A- (SF)		:	:	
BBB+ (SF)	:	:	:	:
BBB (SF)	••••••	:		
BBB- (SF)	:	· · · · · · · · · · · · · · · · · · ·	· · · · · · · · · · · · · · · · · · ·	:
BB+ (SF)	· · · · · · · · · · · · · · · · · · ·			
BB (SF)	······	· · · · · · · · · · · · · · · · · · ·	:	
BB- (SF)	······································	:	:	
B+ (SF)	······	:	:	
B (SF)	· · · · · · · · · · · · · · · · · · ·	:	:	:
B- (SF)	:	:	:	
CCC (SF)	:	:	:	
CC (SF)				
C (SF)	· · · · · · · · · · · · · · · · · · ·	:	· · · · · · · · · · · · · · · · · · ·	:
D (SF)/WD (SF)	· · · · · · · · · · · · · · · · · · ·		:	:
Nov 2023	Jan 2024	Mar 2024	May 2024	Jul 2024

12 Sep 2023 28 Sep 2023
Class A AAA (SF) AAA (SF)

NOTES PERFORMANCE | NOTES RATING & METRICS

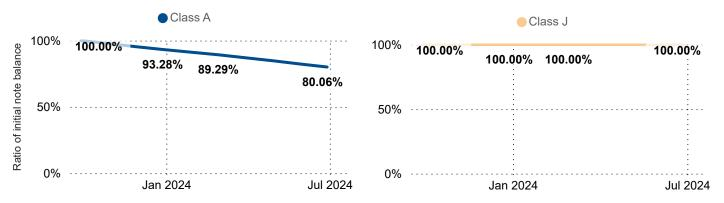


Marzio Finance S.r.l. - Series 12-2023

... ∨

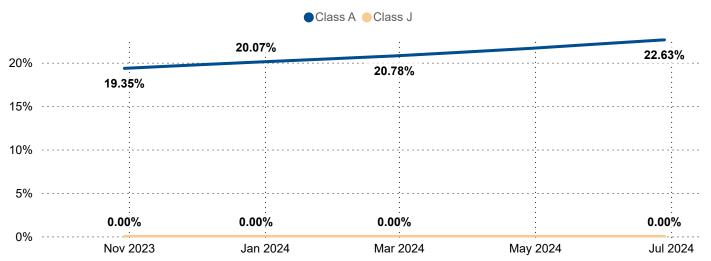
Outstanding notes balance

Source: Transaction report



Credit enhancement

Source: Transaction report



NOTES PERFORMANCE | NOTES RATING & METRICS

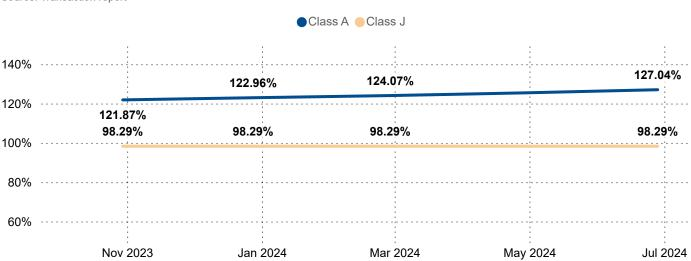


Marzio Finance S.r.I. - Series 12-2023

... ∨

Notes overcollateralisation

Source: Transaction report





REMARKS ON THE TRANSACTION & GLOSSARY



Marzio Finance S.r.l. - Series 12-2023

... ∨

Remarks on the transaction

-

Field name	Description
Credit enhancement	Either as per the investor report or computed as the ratio of (i) the sum of those liabilities' nominal value which rank junior to the notes under consideration, and (ii) the sum of all liabilities' nominal value.
Cumulative default ratio	Ratio of (i) the sum of defaulted amounts since closing and (ii) the initial portfolio balance.
Cumulative recovery ratio	Ratio of (i) the sum of recovered amounts (as per the investor report definition) and (ii) the sum of defaulted amounts since closing.
Notes overcollateralisation	Ratio of (i) the sum of the aggregate loan balance and the reserve account's balance and (ii) the sum of the relevant notes' and all those notes' nominal value which rank pari-passu or senior to the relevant note.
Outstanding notes balance	The relevant note's nominal value at the relevant date.
Outstanding portfolio balance	Aggregate loan balance at the relevant date.



Scope Ratings GmbH

Headquarters Berlin	Frankfurt am Main	Paris
Lennéstraße 5	Neue Mainzer Straße 66-68	10 avenue de Messine
D-10785 Berlin	D-60311 Frankfurt am Main	FR-75008 Paris
Phone +49 30 27891 0	Phone +49 69 66 77 389 0	Phone +33 6 6289 3512

Oslo	Madrid	Milan
Karenslyst allé 53 N-0279 Oslo	Paseo de la Castellana 141 E-28046 Madrid	Via Nino Bixio, 31 20129 Milano MI
Phone +47 21 09 38 35	Phone +34 91 572 67 11	Phone +39 02 30315 814

Scope Ratings UK Limited

52 Grosvenor Gardens London SW1W 0AU Phone +44 20 7824 5180

info@scoperatings.com www.scoperatings.com

Disclaimer

© 2024 Scope SE & Co. KGaA and all its subsidiaries including Scope Ratings GmbH, Scope Ratings UK Limited, Scope Fund Analysis GmbH, and Scope ESG Analysis GmbH (collectively, Scope). All rights reserved. The information and data supporting Scope's ratings, rating reports, rating opinions and related research and credit opinions originate from sources Scope considers to be reliable and accurate. Scope does not, however, independently verify the reliability and accuracy of the information and data. Scope's ratings, rating reports, rating opinions, or related research and credit opinions are provided 'as is' without any representation or warranty of any kind. In no circumstance shall Scope or its directors, officers, employees and other representatives be liable to any party for any direct, indirect, incidental or other damages, expenses of any kind, or losses arising from any use of Scope's ratings, rating reports, rating opinions, related research or credit opinions. Ratings and other related credit opinions issued by Scope are, and have to be viewed by any party as, opinions on relative credit risk and not a statement of fact or recommendation to purchase, hold or sell securities. Past performance does not necessarily predict future results. Any report issued by Scope is not a prospectus or similar document related to a debt security or issuing entity. Scope issues credit ratings and related research and opinions with the understanding and expectation that parties using them will assess independently the suitability of each security for investment or transaction purposes. Scope's credit ratings address relative credit risk, they do not address other risks such as market, liquidity, legal, or volatility. The information and data included herein is protected by copyright and other laws. To reproduce, transmit, transfer, disseminate, translate, resell, or store for subsequent use for any such purpose the information and data contained herein, contact Scope Ratings GmbH at Lennéstraße 5, D-10785 Berlin.