

STRUCTURED FINANCE TRANSACTION PERFORMANCE REPORTING

ASSET CLASS

RMBS

TRANSACTION NAME

BBVA RMBS 20 FT

$\dots \lor$

TRANSACTION PROFILE

Transaction name BBVA RMBS 20 FT

Issuer LEI 959800GP0ZQC415Z9789

Asset class

Closing date

Country of assets

Pool type

RMBS

14 June 2021

Spain

Static

REPORT INFORMATION

Date of publication20 August 2024Last date of investor report31 July 2024

TRANSACTION OVERVIEW



BBVA RMBS 20 FT

 $\dots \lor$

Notes profile

	Currency ¹	Coupon type¹	Frequency ¹	Spread/ Coupon¹	Outstand	ding balance¹	Credit enha	incement ¹
					Jun 2021	Jul 2024	Jun 2021	Jul 2024
Class A	EUR	Floating	3M	0.15%	2,350,000,000	1,713,357,270	11.00%	14.76%
Class B	EUR	Floating	3M	0.25%	150,000,000	150,000,000	5.00%	6.71%

	Rating	Validity date
Class A	AAA (SF)	02 Nov 2023
Class B	A- (SF)	08 Aug 2024

Counterparties

Entity role	Entity name	Rating	Validity date
Account bank	Banco Bilbao Vizcaya Argentaria S.A.	**	
Arranger	Banco Bilbao Vizcaya Argentaria S.A.	**	
lssuer	Bbva Rmbs 20 Fondo De Titulización		
Originator	Banco Bilbao Vizcaya Argentaria S.A.	**	
Paying agent	Banco Bilbao Vizcaya Argentaria S.A.	**	
Servicer	Banco Bilbao Vizcaya Argentaria S.A.	**	
Swap counterparty IR	Banco Bilbao Vizcaya Argentaria S.A.	**	

¹ Source: Transaction report

² Source: EDW

TRANSACTION OVERVIEW

BBVA RMBS 20 FT

Portfolio profile

	Jun 2021	Jul 2024
Outstanding portfolio balance ¹	2,499,595,412 EUR	1,816,510,312 EUR
Weighted average asset yield ¹	1.16%	2.70%

Concentration

	J	un 2021	Jul 2024	
	Share Geo/Business		Share	Geo/Business
Top 1 region (borrower) ¹	28.46%	Cataluña	29.01%	Cataluña

	Jun 2021	Aug 2021	May 2024	Jul 2024
	Share	Share	Share	Share
Top 1 obligor ¹	0.07%	0.07%	0.07%	0.07%
Top 10 obligor ²		0.39%	0.40%	
Top 100 obligor ²		2.35%	2.51%	





¹ Source: Transaction report

² Source: EDW

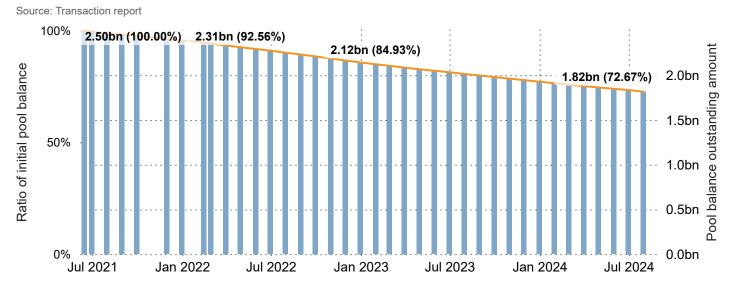
ASSET PERFORMANCE | DELINQUENCIES



. . .

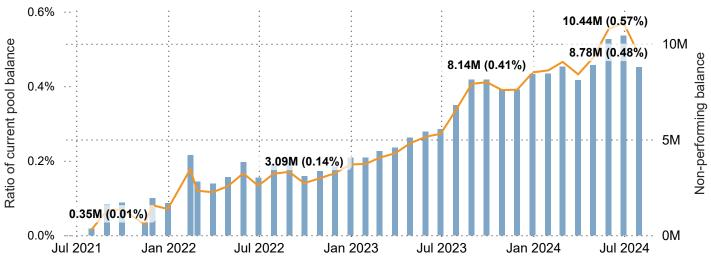
BBVA RMBS 20 FT

Asset pool balance (currency : EUR)



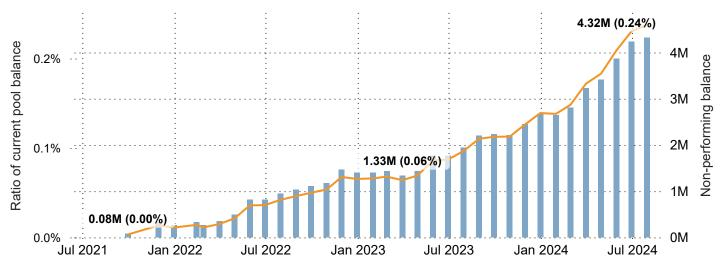
Non-performing balance due for more than 30 days in arrears (currency : EUR)

Source: Transaction report



Non-performing balance due for more than 90 days in arrears (currency : EUR)

Source: Transaction report



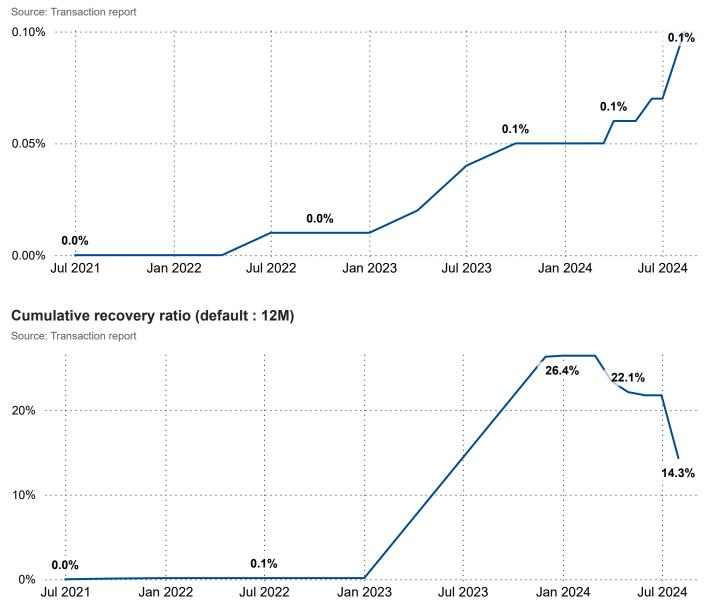
ASSET PERFORMANCE | DEFAULTS, RECOVERIES & PREPAYMENTS



. . .

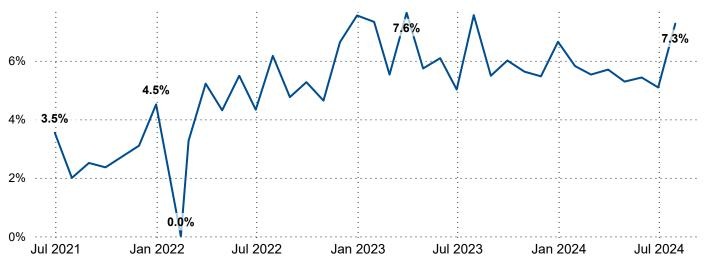
BBVA RMBS 20 FT

Cumulative default ratio (default : 12M)



Annualised constant prepayment rate (CPR)

Source: Transaction report



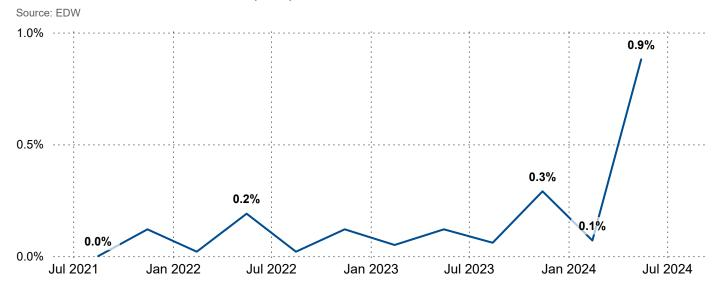
ASSET PERFORMANCE | DEFAULTS, RECOVERIES & PREPAYMENTS



. . .

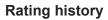
BBVA RMBS 20 FT





NOTES PERFORMANCE | NOTES RATING & METRICS

BBVA RMBS 20 FT



Source: Scope

			Class A Class	s B		
AAA (SF)						Class A : AAA (SF)
AA+ (SF)						
AA (SF)	• • • • • • • • • • • • • • • • • • •	• • • • • • • • • • • • • • • • • • •	· • • • • • • • • • • • • • • • • • • •		· • • • • • • • • • • • • • • • • • • •	• • • • • • • • • • • • • • • • • • •
AA- (SF)	• • • • • • • • • • • • • • • • • • •	••••••••••••••••••••••••••••••••••••••	· · · · · · · · · · · · · · · · · · ·	· • • • • • • • • • • • • • • • • • • •	• • • • • • • • • • • • • • • • • • •	• • • • • • • • • • • • • • • • • • •
A+ (SF)	• • • • • • • • • • • • • • • • • • •	••••••••••	• • • • • • • • • • • • • • • • • • •	••••••••••	••••••	• • • • • • • • • • • • • • • • • • •
A (SF)	• • • • • • • • • • • • • • • • • • •	••••••••••••••••••••••••••••••••••••••	· · · · · · · · · · · · · · · · · · ·		••••••••••••••••••••••••••••••••••••••	· · · · · · · · · · · · · · · · · · ·
A- (SF)	•••••••••	••••••	•••••••••	Clas	s B : A- (SF)	Class B : A- (SF)
BBB+ (SF)		Clas	s B : BBB+ (SF)	••••••		
BBB (SF)	• • • • • • • • • • • • • • • • • • • •	••••••••••			 ••••••••••••••••••••••••••••••••	•••••••••••••••••••••••••••••••••••••••
BBB- (SF)	••••••	•••••••••	· • • • • • • • • • • • • • • • • • • •	••••••	•••••	•••••
BB+ (SF)	*			· • • • • • • • • • • • • • • • • • • •	••••••••••	•••••••••••••••••••••••••••••••••••••••
BB (SF)		•••••••••	•••••••		•••••	••••••
BB- (SF)		••••••	••••••••••		••••••	•••••••
B+ (SF)	• • • • • • • • • • • • • • • • • • • •	••••••	•••••••••	•••••••••	••••••	•••••••
B (SF)	· · · · · · · · · · · · · · · · · · ·	••••••	· • • • • • • • • • • • • • • • • • • •	· • • • • • • • • • • • • • • • • • • •	•••••	••••••
B- (SF)	••••••••	••••••	•••••••••	•••••••••	••••••	••••••••••••
CCC (SF)	••••••	•••••	•••••		•••••	
CC (SF)	• • • • • • • • • • • • • • • • • • • •	• • • • • • • • • • • • • • • • • • • •	••••••		•••••	•••••
C (SF)		••••••	· · · · · · · · · · · · · · · · · · ·		••••••	· · · · · · · · · · · · · · · · · · ·
D (SF)/WD (SF)	· · · · · · · · · · · · · · · · · · ·	• • • • • • • • • • • • • • • • • • • •	•••••••••		• • • • • • • • • • • • • • • • • • •	
Jul 2021	Jan 2022	Jul 2022	Jan 2023	Jul 2023	Jan 2024	Jul 2024

	10 Jun 2021	15 Jun 2021	28 Mar 2022	28 Nov 2022	02 Nov 2023	08 Aug 2024
Class A	AAA (SF)					
Class B	BBB- (SF)	BBB- (SF)	BBB- (SF)	BBB+ (SF)	A- (SF)	A- (SF)



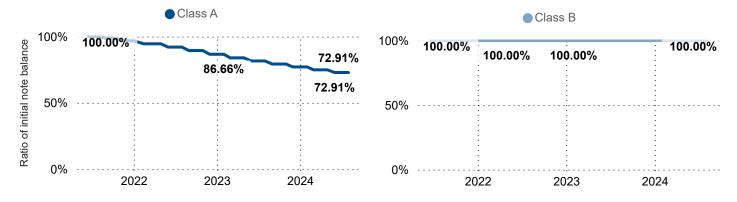
... ∨

NOTES PERFORMANCE | NOTES RATING & METRICS

BBVA RMBS 20 FT

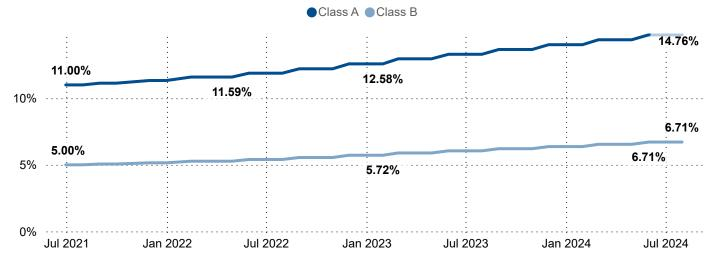
Outstanding notes balance

Source: Transaction report



Credit enhancement

Source: Transaction report



SCOPE

. . .

NOTES PERFORMANCE | NOTES RATING & METRICS

BBVA RMBS 20 FT

Notes overcollateralisation

Source: Transaction report



... `





 $\dots \sim$

BBVA RMBS 20 FT

Remarks on the transaction

Field name	Description
Credit enhancement	Either as per the investor report or computed as the ratio of (i) the sum of those liabilities' nominal value which rank junior to the notes under consideration, and (ii) the sum of all liabilities' nominal value.
Cumulative default ratio	Ratio of (i) the sum of defaulted amounts since closing and (ii) the initial portfolio balance.
Cumulative recovery ratio	Ratio of (i) the sum of recovered amounts (as per the investor report definition) and (ii) the sum of defaulted amounts since closing.
Notes overcollateralisation	Ratio of (i) the sum of the aggregate loan balance and the reserve account's balance and (ii) the sum of the relevant notes' and all those notes' nominal value which rank pari-passu or senior to the relevant note.
Outstanding notes balance	The relevant note's nominal value at the relevant date.
Outstanding portfolio balance	Aggregate loan balance at the relevant date.



Scope Ratings GmbH

Headquarters Berlin	Frankfurt am Main	Paris
Lennéstraße 5	Neue Mainzer Straße 66-68	10 avenue de Messine
D-10785 Berlin	D-60311 Frankfurt am Main	FR-75008 Paris
Phone +49 30 27891 0	Phone +49 69 66 77 389 0	Phone +33 6 6289 3512
Oslo	Madrid	Milan
Karenslyst allé 53	Paseo de la Castellana 141	Via Nino Bixio, 31
N-0279 Oslo	E-28046 Madrid	20129 Milano MI
Phone +47 21 09 38 35	Phone +34 91 572 67 11	Phone +39 02 30315 814

Scope Ratings UK Limited

52 Grosvenor Gardens London SW1W 0AU Phone +44 20 7824 5180

info@scoperatings.com www.scoperatings.com

Disclaimer

© 2024 Scope SE & Co. KGaA and all its subsidiaries including Scope Ratings GmbH, Scope Ratings UK Limited, Scope Fund Analysis GmbH, and Scope ESG Analysis GmbH (collectively, Scope). All rights reserved. The information and data supporting Scope's ratings, rating reports, rating opinions and related research and credit opinions originate from sources Scope considers to be reliable and accurate. Scope does not, however, independently verify the reliability and accuracy of the information and data. Scope's ratings, rating reports, rating opinions, or related research and credit opinions are provided 'as is' without any representation or warranty of any kind. In no circumstance shall Scope or its directors, officers, employees and other representatives be liable to any party for any direct, indirect, incidental or other damages, expenses of any kind, or losses arising from any use of Scope's ratings, rating reports, rating opinions, related research or credit opinions. Ratings and other related credit opinions issued by Scope are, and have to be viewed by any party as, opinions on relative credit risk and not a statement of fact or recommendation to purchase, hold or sell securities. Past performance does not necessarily predict future results. Any report issued by Scope is not a prospectus or similar document related to a debt security or issuing entity. Scope issues credit ratings and related research and opinions with the understanding and expectation that parties using them will assess independently the suitability of each security for investment or transaction purposes. Scope's credit ratings address relative credit risk, they do not address other risks such as market, liquidity, legal, or volatility. The information and data included herein is protected by copyright and other laws. To reproduce, transmit, transfer, disseminate, translate, resell, or store for subsequent use for any such purpose the information and data contained herein, contact Scope Ratings GmbH at Lennéstraße 5, D-10785 Berlin.