Public rating | 17 January 2025



Slovak Republic

Rating report

Rating rationale

European Union (EU) and euro-area memberships: Slovakia benefits from EU- and euro area memberships with access to significant EU cohesion and recovery funding, a strong reserve currency, access to the European Central Bank (ECB) asset purchases programmes and refinancing operations, as well as supervision under the European fiscal framework. EU- and euro area-memberships constitute a strong anchor for policy making and support resilience against external crises.

Competitive export-oriented industries: Slovakia has a competitive export-oriented industrial base, anchored by a robust manufacturing sector benefitting from sustained foreign direct investments, especially into the nation's automotive sector, amid the ongoing global transition towards electric and hybrid vehicles. Although the manufacturing industry is highly reliant on external demand, the sector underpins the economy's growth with output growth seen at 2.0% this year, similar to last year's, followed by 2.2% in 2026.

Moderate although rising levels of government debt: General government debt is moderate, at an estimate of 57.6% of GDP at end-2024, but is exposed to continued budgetary deficits and rapidly rising ageing-related costs. The anticipated rise in the public debt ratio over the forthcoming years exerts downside pressure on the ratings. Nevertheless, the government unveiled a budget-consolidation plan reducing budget deficits by about 1pp of GDP a year from this year on reaching 3.0% of GDP by 2027, after an Excessive Deficit Procedure was opened by the European Commission in 2024.

Rating challenges: i) significant budget deficits although moderated by recent announcements of budgetary consolidation and a steady rise of the government debt ratio; ii) institutional risks and governance challenges, as well as associated effects for EU fund absorption; iii) the high dependence on external demand and on global value chains; and iv) the effects of adverse demographics.

Figure 1: Slovakia's sovereign-rating drivers

Risk pillars -		Quar	Quantitative		Political risk**	Qualitative***	Final		
кізк р			Indicative rating	Notches	Notches	Notches	rating		
Dome	Domestic economic risk		а			0			
Public	Public finance risk		a-			0	A		
Extern	External economic risk		ссс	EUR	Slovakia	0			
Financ	Financial stability risk		aaa	EUR	[-0]	0			
	Environmental factors		bbb-	[+1]		0			
ESG risk	Social factors	7.5%	bbb+				0		
	Governance factors	12.5%	a-			0			
Sover	Sovereign Quantitative Model					0			
Additi	Additional considerations								

*The reserve-currency quantitative adjustment applies to currencies in the IMF's Special Drawing Rights (SDR) basket. **The political-risk quantitative adjustment is based on the World Bank's Political Stability & Absence of Violence/Terrorism index. ***The qualitative scorecard analyst adjustments, capped at one notch per rating pillar, are weighted equally with an aggregate adjustment rounded to the nearest integer. For details, please see Scope's Sovereign Rating Methodology. Source: Scope Ratings.

Foreign currency

Long-term issuer rating/Outlook

A/Stable

Senior unsecured debt

A/Stable Short-term issuer rating/Outlook S-1/Stable

Local currency

Long-term issuer rating/Outlook

A/Stable

Senior unsecured debt

A/Stable Short-term issuer rating/Outlook S-1/Stable

Lead Analyst

Dennis Shen +49 30 2218239-48 d.shen@scoperatings.com

Team Leader

Alvise Lennkh-Yunus +49 69 6677389-85 a.lennkh@scoperatings.com



Credit strengths and challenges

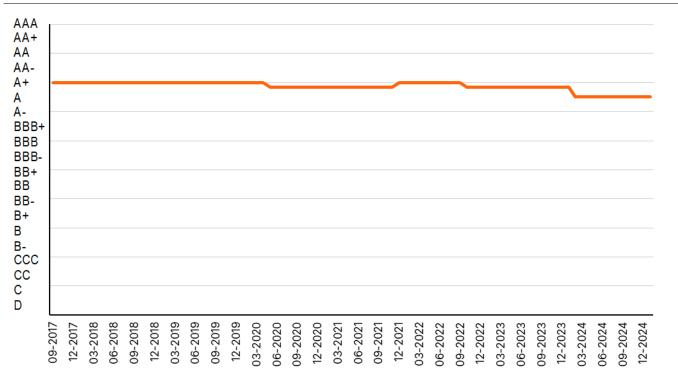
Credit strengths	Credit challenges
EU and euro-area memberships	Wide budget deficits and a rising government debt stock
Competitive, export-oriented industries	Institutional and governance risk
Moderate levels of government debt	Vulnerabilities to disruptions in global value chains
	Adverse demographics

Outlook and rating triggers

The Stable Outlook underscores the view that risks for the ratings are balanced.

Positive rating-change drivers	Negative rating-change drivers
 The fiscal outlook improves, as an example due to a sustained reduction of budgetary deficits, seeing the stabilisation of the general government debt ratio 	• A weak fiscal outlook, as an example due to continued budget deficits resulting in steadily rising government debt
 Institutional risks decrease and/or political stability improves, enhancing governance standards and ensuring continued EU 	 Institutional risks or political instability rises, increasing the materiality of governance concerns and/or challenging EU funding
 The outlook on trend growth improves meaningfully 	 The economic outlook weakens, as an example due to an external crisis

Figure 2: Rating history



Foreign-currency long-term issuer rating. Positive/Negative Outlooks are treated with a +/-0.33-notch adjustment. Credit Watch positive/negative with a +/-0.67-notch adjustment. Source: Scope Ratings.



Domestic economic risk

Overview of Scope's assessments of Slovakia's Domestic Economic Risk

SQM ¹ indicative rating	Analytical component	Assessment	Notch adjustment	Rationale
	Growth potential and outlook	Neutral	0	Growth potential in line with the economies of sovereign peers, but at risk of declining in case of lower investment
а	Monetary policy framework	Neutral	0	The ECB is a core reserve-currency central bank; an effective monetary framework and enhanced lender-of-last-resort functions supporting euro-area Member States
	Macroeconomic stability and sustainability	Neutral	0	A competitive manufacturing industry; challenges for medium- run dynamics in the automotive sector

Figure 3: Nominal GDP and GDP per capita (2024E)

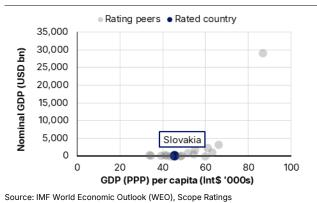
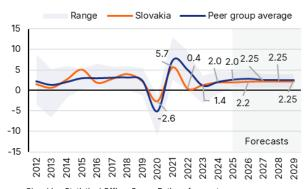


Figure 4: Real GDP growth, %



Source: Slovakian Statistical Office, Scope Ratings forecasts

Public finance risk

Overview of Scope's assessments of Slovakia's Public Finance Risk

SQM indicative rating	Analytical component	Assessment	Notch adjustment	Rationale
	Fiscal policy framework	Neutral	0	A credible and flexible constitutional budgetary framework, but continued excessive budget deficits even recognising recent consolidation
a-	Long-term debt trajectory Neutral		0	Moderate levels of government debt, although rising due to meaningful primary fiscal deficits and adverse long-run demographics
	Debt profile and market access	Neutral	0	A favourable government debt structure, and significant holdings of the sovereign's debt by the ECB

Figure 5: Contributions to change in debt levels, pps of GDP

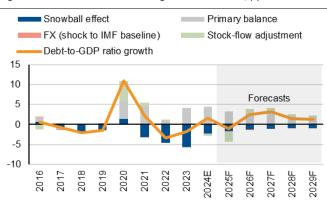
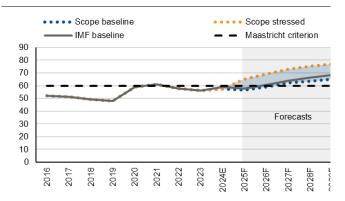


Figure 6: Debt-to-GDP forecasts, % of GDP



Source: IMF WEO, Scope Ratings forecasts

¹ Sovereign Quantitative Model

Source: IMF WEO, Scope Ratings forecasts



External economic risk

Overview of Scope's assessments of Slovakia's External Economic Risk

SQM indicative rating	Analytical component	Assessment	Notch adjustment	Rationale
	Current account resilience	Neutral	0	An export-oriented economy having modest current-account deficits
CCC	External debt structure	Neutral	0	Moderate levels of gross external debt (101% of GDP); a significant share of external debt having a short-term maturity
	Resilience to short-term external shocks	Neutral	0	A small, open economy benefitting from the economy's memberships of the EU and the euro area

Figure 7: Current-account balance, % of GDP

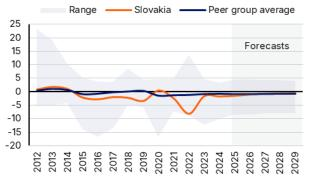
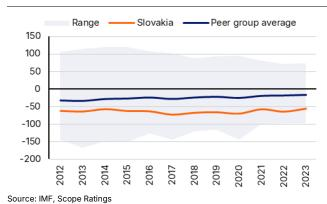


Figure 8: Net international investment position (NIIP), % GDP



Source: IMF WEO forecasts, Scope Ratings

Financial stability risk

Overview of Scope's assessments of Slovakia's Financial Stability Risk

SQM indicative rating	Analytical component	Assessment	Notch adjustment	Rationale
	Banking sector performance	Neutral	0	A well-capitalised banking system and low levels of non- performing loans (NPLs)
ааа	Financial sector oversight and governance	Neutral	0	Oversight under the National Bank of Slovakia and the ECB as a part of European Banking Union
	Financial imbalances	Neutral	0	Elevated private debt counterbalanced by the modest correction in real-estate prices and the macroprudential measures adopted

Figure 9: NPLs, % of total loans

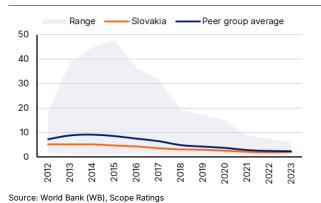
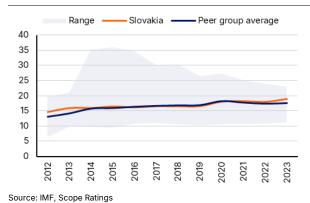


Figure 10: Tier 1 capital, % of risk-weighted assets



Environmental, Social and Governance (ESG) risk

Overview of Scope's assessments of Slovakia's ESG Risk

SQM indicative rating	Analytical component	Assessment	Notch adjustment	Rationale
	Environmental factors	Neutral	0	Increasing although still below-EU average shares of renewable energies in total energy consumption; transition risks in line with those of other central and eastern European economies
bbb+	Social factors	Neutral	0	Moderate unemployment, below EU-average poverty rates, adverse demographics and high regional economic disparities
	Governance factors	Neutral	0	A recent record of political instability and the weakening of institutions; but EU financing remains essential and the government has made amendments to reduce confrontation with the European Union

Figure 11: CO₂ emissions per GDP, mtCO₂e (2023)

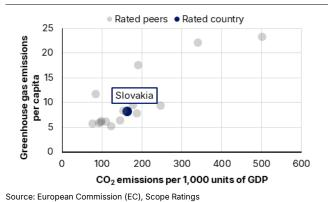
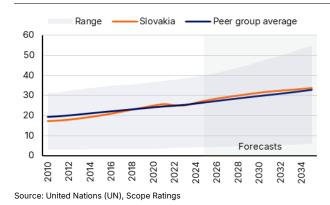


Figure 12: Old-age dependency ratio, %



Reserve-currency adjustment

IMF SDR basket and Scope reserve-currency adjustment

Currency	U.S. dollar	Euro	Chinese yuan	Japanese yen	Pound sterling	Other
IMF SDR basket weights, %	43.4	29.3	12.3	7.6	7.4	0.0
Positive adjustment, notches	3	1	1	1	1	0

Source: IMF, Scope Ratings

Political-risk adjustment

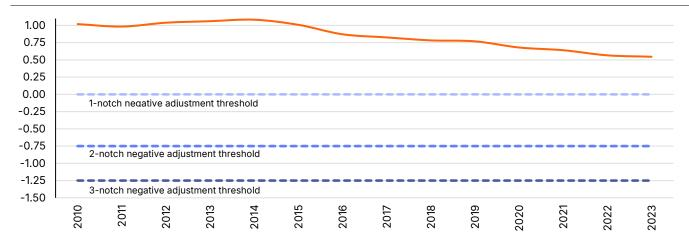


Figure 13: WB Political Stability & Absence of Violence/Terrorism index, Slovakia, three-year moving average

Source: WB, Scope Ratings




Additional considerations

No adjustment has been applied to the credit rating from additional considerations.

Appendix 1. Sovereign default history

Sovereign default history, USD bn



Depicted private-debt defaults may not always constitute a credit event under Scope's credit-rating definitions. Source: Bank of Canada–Bank of England Sovereign Default Database, Scope Ratings.

Appendix 2. Rating peers

Rating peers are related to sovereigns with an indicative rating in the same rating category or adjacent categories, as assigned by Scope's sovereign quantitative model after accounting for methodological reserve-currency and political-risk adjustments.

Peer group*					
Bulgaria	Estonia	Latvia			
Croatia	France	Poland			
Cyprus	Italy	Spain			

*Select publicly-rated sovereigns only; the full sample of sovereign-rating peers may be larger.

Appendix 3. Economic development and default indicators

IMF Development Classification	Advanced economy
5y USD CDS spread (bps) as of 16 January 2025	32.3

Appendix 4. Statistical table for selected SQM indicators

This table presents a selection of the indicators (24 out of 30 – with the governance indicator reflecting a composite of five indicators) used in Scope's quantitative model, in line with Scope's Sovereign Rating Methodology. The metrics and sources for the data presented here ensure comparability across global country peers and may therefore differ from data from national and other select international statistical series.

Pillar	Core variable	Source	2019	2020	2021	2022	2023	2024E
	GDP per capita (PPP), Int\$ '000s	IMF	34.0	35.0	37.7	41.3	43.6	45.6
conomic	Nominal GDP, USD bn	Slovakian Statistical Office, Scope Ratings	106	108	121	116	133	141
Domestic Economic	Real growth, %	Slovakian Statistical Office, Scope Ratings	2.3	-2.6	5.7	0.4	1.4	2.0
	CPI inflation, %	IMF	2.8	2.0	2.8	12.1	11.0	2.8
	Unemployment rate, %	WB	5.8	6.7	6.9	6.1	5.8	-
ω	Public debt, % of GDP	IMF	48.0	58.8	61.1	57.7	56.0	59.1
Public Finance	Net interest payment, % of government revenue	IMF	2.7	2.6	2.2	1.9	1.4	2.4
	Primary balance, % of GDP	IMF	-0.1	-4.3	-4.3	-0.9	-4.2	-4.9
le Jic	Current-account balance, % of GDP	IMF	-3.3	0.6	-2.5	-8.1	-1.6	-1.7
External Economic	Total reserves, months of imports	WB	0.8	1.2	1.0	1.0	1.1	-
Щ С С С С С	NIIP, % of GDP	IMF	-65.9	-69.6	-57.9	-64.2	-	-
र ब	NPL ratio, % of total loans	IMF	3.0	2.6	2.1	1.9	2.0	-
Financial Stability	Tier 1 ratio, % of risk-weighted assets	IMF	16.7	17.3	18.8	18.1	18.1	19.4
St Fin	Credit to the private sector, % of GDP	WB	62.5	66.3	66.2	66.9	61.8	-
	CO₂ per EUR 1,000 of GDP, mtCO₂e	EC	171.1	166.0	177.9	169.5	163.6	-
	Income share of bottom 50%, %	WID	24.9	24.7	24.6	25.0	-	-
U	Labour-force participation rate, %	WB	72.9	72.7	75.0	75.8	-	-
ESG	Old-age dependency ratio, %	UN	24.0	25.0	25.8	25.2	25.1	26.4
	Composite governance indicators*	WB	0.6	0.6	0.6	0.6	0.5	-
	Political stability, index	WB	0.8	0.7	0.6	0.6	0.5	-

*Average of the following five World Bank Worldwide Governance Indicators: Control of Corruption, Voice and Accountability, Rule of Law, Government Effectiveness, Regulatory Quality.



Analyst

Dennis Shen +49 30 2218239-48 d.shen@scoperatings.com

Applied methodologies

Sovereign Rating Methodology, January 2024

Associate Analyst

Elena Klare +49 69 6677389-21 e.klare@scoperatings.com

Team Leader

Alvise Lennkh-Yunus +49 69 6677389-85 a.lennkh@scoperatings.com

Scope Ratings GmbH

Lennéstraße 5, D-10785 Berlin Phone: +49 30 27891-0 Fax: +49 30 27891-100 info@scoperatings.com Bloomberg: RESP SCOP Scope contacts scoperatings.com

Disclaimer

© 2025 Scope SE & Co. KGaA and all its subsidiaries including Scope Ratings GmbH, Scope Ratings UK Limited, Scope Fund Analysis GmbH, Scope Innovation Lab GmbH and Scope ESG Analysis GmbH (collectively, Scope). All rights reserved. The information and data supporting Scope's ratings, rating reports, rating opinions and related research and credit opinions originate from sources Scope considers to be reliable and accurate. Scope does not, however, independently verify the reliability and accuracy of the information and data. Scope's ratings, rating reports, rating opinions, or related research and credit opinions are provided 'as is' without any representation or warranty of any kind. In no circumstance shall Scope or its directors, officers, employees and other representatives be liable to any party for any direct, indirect, incidental or other damages, expenses of any kind, or losses arising from any use of Scope's ratings, rating reports, rating opinions, related research or credit opinions. Ratings and other related credit opinions issued by Scope are, and have to be viewed by any party as, opinions on relative credit risk and not a statement of fact or recommendation to purchase, hold or sell securities. Past performance does not necessarily predict future results. Any report issued by Scope is not a prospectus or similar document related to a debt security or issuing entity. Scope issues credit ratings and related research and opinions with the understanding and expectation that parties using them will assess independently the suitability of each security for investment or transaction purposes. Scope's credit ratings address relative credit risk, they do not address other risks such as market, liquidity, legal, or volatility. The information and data included herein is protected by copyright and other laws. To reproduce, transmit, transfer, disseminate, translate, resell, or store for subsequent use for any such purpose the information and data contained herein, contact Scope Ratings GmbH at Lennéstraße 5,