Sovereign & Public Sector

28 June 2024



Republic of Türkiye

Rating report

Rating rationale

Effective economic policies raise the prospects of a material decline in inflation. The first driver of the rating upgrade reflects the sustained monetary policy and credit tightening, which has been implemented by the Central Bank of the Republic of Türkiye (CBRT) since the policy shift operated in 2023. Such a track record of inflation targeting has enhanced the credibility, independence, and effectiveness of monetary policy, reducing the risk of policy reversal. Moreover, stronger fiscal discipline further supports confidence in the disinflation process.

Narrowing current account deficits support the replenishment of international reserves. The second driver of the rating upgrade reflects the expectation of lower current account deficits based on lower consumer and gold imports. This is expected to drive the decline of external gross financing needs and support the CBRT's net foreign assets, after adjusting for foreign currency swaps, which have reached in June 2024 their highest level since early 2020. This lowers the dependence of the CBRT to foreign-currency swap arrangements with domestic banks and support the de-dollarisation of the economy.

Rating challenges include: i) high inflation, underscoring the necessary continuation of conventional monetary and economic policies to support the economy's long-run sustainability; ii) external-sector vulnerabilities, including current-account deficits, substantial exposure to lira depreciation, periods of capital outflows and moderate net international reserves relative to external gross financing needs; and iii) institutional challenges, elevated geopolitical risks as well as high regional instability.

Figure 1: Türkiye's sovereign-rating drivers

Risk pillars		Quantitative		Reserve currency*	Political risk**	Qualitative***	Final rating (foreign	Final rating (local	
		Weight	Indicative rating	Notches	Notches	Notches	currency)	currency)	
Domestic economic risk		35%	а			- 1/3			
Public finance risk		20%	а			- 2/3	-		
External economic risk		10%	ссс	TD\/		-1			
Finan	cial stability risk	10%	aaa	TRY	Türkiye [-2]	- 2/3	В	B+	
	Environmental factors	5%	bb	[+0]		- 1/3			
ESG risk	Social factors	7.5%	a-			0			
IISK	Governance factors	12.5%	ccc			- 1/3			
Sovereign Quantitative Model			b	bb-		-3			
Additional considerations****							-2	-1	

^{*}The reserve-currency quantitative adjustment applies to currencies in the IMF's Special Drawing Rights (SDR) basket. **The political-risk quantitative adjustment is based on the World Bank's Political Stability & Absence of Violence/Terrorism index. ***The qualitative scorecard analyst adjustments, capped at one notch per rating pillar, are weighted equally with an aggregate adjustment rounded to the nearest integer. ****For Türkiye, an extraordinary one-notch downside adjustment is applied across foreign- and local-currency long-term ratings to account for years of significant weaknesses in macro-financial management, which are balanced by a gradual unwinding of economic imbalances. A further one-notch downside adjustment is applied for foreign-currency issuer and senior unsecured long-term ratings to account for lower albeit still high balance-of-payments risks. For details, please see Scope's Sovereign Rating Methodology. Source: Scope Ratings.

Foreign currency

Long-term issuer rating/Outlook

B/Positive

Senior unsecured debt

B/Positive

Short-term issuer rating/Outlook

S-4/Stable

Local currency

Long-term issuer rating/Outlook

B+/Positive

Senior unsecured debt

B+/Positive

Short-term issuer rating/Outlook

S-4/Stable

Lead Analyst

Thomas Gillet +33 186 261 874 t.gillet@scoperatings.com

Team Leader

Alvise Lennkh-Yunus +49 69 6677389-85 a.lennkh@scoperatings.com



Credit strengths and challenges

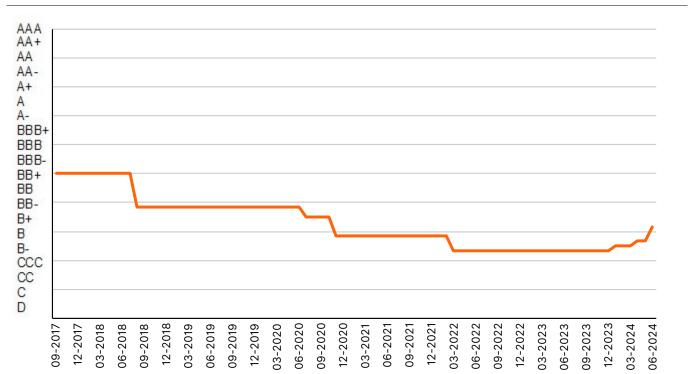
Credit strengths	Credit challenges
Low to moderate levels of public debt	Record of unorthodox policies, persistently very high inflation
Resilient banking system	Elevated external-sector vulnerabilities
Large and diversified economy	Institutional challenges, elevated geopolitical risks and high regional instability.
Comparatively high potential growth	regional instability

Outlook and rating triggers

The Positive Outlook reflects Scope's view that risks to the ratings are titled to the upside over the next 12 to 18 months.

Positive rating-change drivers	Negative rating-change drivers
Current monetary policy normalisation is continued, leading to a decline in inflation	Failure to maintain a restrictive monetary policy stance and fiscal discipline threatens the disinflation process
 Fiscal discipline is pursued, enabling to gradually reduce the budget deficit 	External vulnerabilities increase significantly, increasing the likelihood of balance-of-payments and/or financial crisis
External vulnerabilities are further reduced, enabling a sustained increase in international reserves	Severe domestic political pressure and/or an acute deterioration in security conditions and international relations

Figure 2: Rating history¹



Foreign-currency long-term issuer rating. Positive/Negative Outlooks are treated with a +/-0.33-notch adjustment. Credit Watch positive/negative with a +/-0.67-notch adjustment. Source: Scope Ratings.

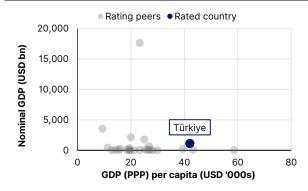


Domestic economic risk

Overview of Scope's assessments of Türkiye's Domestic Economic Risk

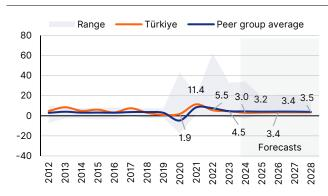
SQM* indicative rating	Analytical component	Assessment	Notch adjustment	Rationale
	Growth potential and outlook	Neutral	0	Robust growth potential, but constraints given large economic imbalances; record of unorthodox policies balanced by a track record of more conventional policy making
а	Monetary policy framework	Neutral	0	Monetary-policy undermined by frequent changes in central- bank governance; sustained policy pivot has improved credibility, independence, and effectiveness of the central-bank
	Macroeconomic stability and sustainability	Weak	-1/3	Large and diversified economy; however, significant macroeconomic imbalances including very high inflation and low labour-force participation

Figure 3: Nominal GDP and GDP per capita



Source: IMF World Economic Outlook (WEO), Scope Ratings

Figure 4: Real GDP growth, %



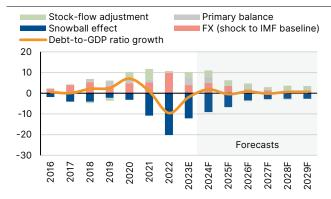
Source: IMF WEO, Scope Ratings forecasts

Public finance risk

Overview of Scope's assessments of Türkiye's Public Finance Risk

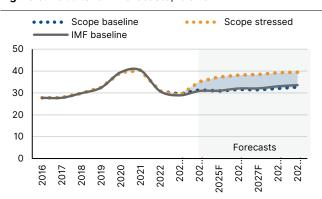
SQM indicative rating	Analytical component	Assessment	Notch adjustment	Rationale
	Fiscal policy framework	Neutral	0	Stronger fiscal discipline balanced by wage and pension revalorisation, and earthquake related spending
а	Long-term debt trajectory	Weak	-1/3	Low to moderate levels of public-debt but trajectory highly exposed to lira depreciation and, to a lower extent, higher interest rates
	Debt profile and market access	Weak	-1/3	Developed domestic capital markets but elevated FX exposure in liabilities, higher financing costs

Figure 5: Contributions to change in debt levels, pps of GDP



Source: IMF WEO, Scope Ratings forecasts

Figure 6: Debt-to-GDP forecasts, % of GDP



Source: IMF WEO, Scope Ratings forecasts

^{*}Sovereign Quantitative Model.

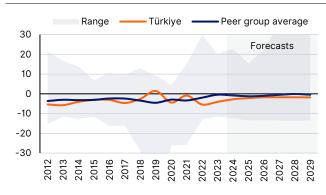


External economic risk

Overview of Scope's assessments of Türkiye's External Economic Risk

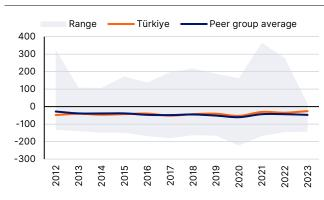
SQM indicative rating	Analytical component	Assessment	Notch adjustment	Rationale
	Current account resilience	Weak	-1/3	Diversified exports; current-account deficits amid exposure to volatile energy and commodity import prices
CCC	External debt structure	Weak	-1/3	Substantial short-term external debt; improving but highly negative net international investment position
	Resilience to short-term external shocks	Weak	-1/3	Inadequate reserve coverage; improving net foreign liabilities of the central-bank excluding foreign-currency swaps with commercial banks

Figure 7: Current-account balance, % of GDP



Source: IMF WEO forecasts, Scope Ratings

Figure 8: Net international investment position (NIIP), % GDP



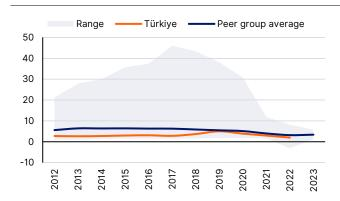
Source: IMF, Scope Ratings

Financial stability risk

Overview of Scope's assessments of Türkiye's Financial Stability Risk

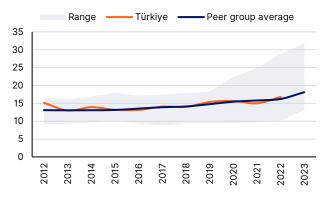
SQM indicative rating	Analytical component	Assessment	Notch adjustment	Rationale
	Banking sector performance	Neutral	0	Resilient banking system able to provide significant liquidity to the sovereign, low NPLs, but lira depreciation weakens capitalisation ratios
aaa	Financial sector oversight and governance	Weak	-1/3	Ongoing simplification of macroprudential framework follows years of state-coerced banking system interventions in exchange rate and in credit conditions
	Financial imbalances	Weak	-1/3	Moderate private-sector debt, but large sovereign-bank nexus, high FX exposure, significant (although declining) net FX liabilities of corporates

Figure 9: Non-performing loans (NPLs), % of total loans



Source: World Bank (WB), Scope Ratings

Figure 10: Tier 1 capital, % of risk-weighted assets



Source: IMF, Scope Ratings

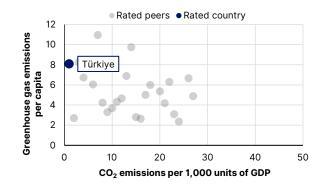


Environmental, Social and Governance (ESG) risk

Overview of Scope's assessments of Türkiye's ESG Risk

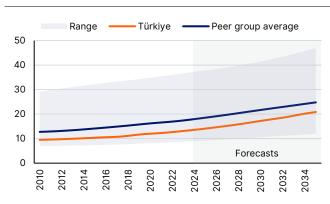
SQM indicative rating	Analytical component	Assessment	Notch adjustment	Rationale
	Environmental factors	Weak	-1/3	Significant exposure to a broad range of natural risks; high economic reliance on fossil fuels; weaker preparedness for climate change
b+	Social factors	Neutral	0	Relatively favourable demographics, high income inequality, progress in reducing poverty levels and improving educational outcomes
	Governance factors	Weak	-1/3	Significant institutional challenges; risks compounded by geopolitical tensions and high regional instability

Figure 11: CO₂ emissions per GDP, mtCO₂e



Source: European Commission (EC), Scope Ratings

Figure 12: Old-age dependency ratio, %



Source: United Nations (UN), Scope Ratings

Reserve-currency adjustment

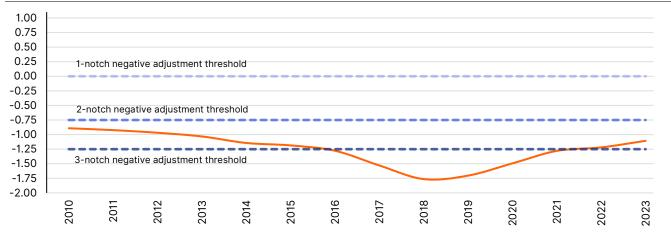
Figure 13: IMF SDR basket and Scope reserve-currency adjustment

Currency	U.S. dollar	Euro	Chinese yuan	Japanese yen	Pound sterling	Other
IMF SDR basket weights, %	43.4	29.3	12.3	7.6	7.4	0.0
Positive adjustment, notches	3	1	1	1	1	0

Source: IMF, Scope Ratings

Political-risk adjustment

Figure 14: WB Political Stability & Absence of Violence/Terrorism index, Türkiye, 3-year moving average



Source: WB, Scope Ratings

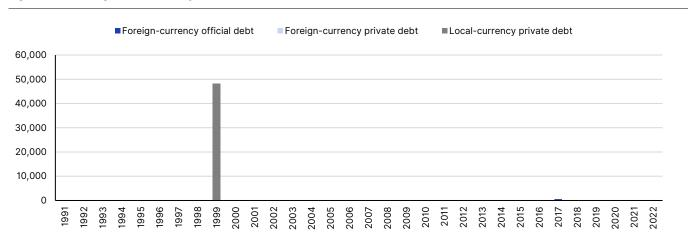


Additional considerations

An extraordinary one-notch downside adjustment is applied across foreign- and local-currency long-term ratings to account for years of significant weaknesses in macro-financial management, which are balanced by a gradual unwinding of economic imbalances. A further one-notch downside adjustment is applied for foreign-currency issuer and senior unsecured long-term ratings to account for lower albeit still high balance-of-payments risks.

Appendix I. Sovereign default history

Figure 15: Sovereign default history, USD m



Depicted private-debt defaults may not always constitute a credit event under Scope's credit-rating definitions. Source: Bank of Canada-Bank of England Sovereign Default Database, Scope Ratings.

Appendix II. Rating peers

Rating peers are related to sovereigns with an indicative rating in the same rating category or adjacent categories, as assigned by Scope's sovereign quantitative model after accounting for methodological reserve-currency and political-risk adjustments.



^{*}Select publicly-rated sovereigns only; the full sample of sovereign-rating peers may be larger.

Appendix III. Economic development and default indicators

IMF Development Classification Emerging market and developing economy

5y USD CDS spread (bp) as of 26 June 2024 281.0



Appendix IV. Statistical table for selected SQM indicators

This table presents a selection of the indicators (24 out of 30 – with the governance indicator reflecting a composite of five indicators) used in Scope's quantitative model, in line with Scope's Sovereign Rating Methodology. The metrics and sources for the data presented here ensure comparability across global country peers and may therefore differ from data from national and other select international statistical series.

Pillar	Core variable	Source	2018	2019	2020	2021	2022	2023
nic	GDP per capita (PPP), USD '000s	IMF	29.3	29.6	30.4	35.0	39.3	42.1
Domestic Economic	Nominal GDP, USD bn	IMF	780.2	760.5	720.2	818.3	905.8	1,108.5
ic Ec	Real growth, %	IMF	3.0	0.8	1.9	11.4	5.5	4.5
nest	CPI inflation, %	IMF	16.3	15.2	12.3	19.6	72.3	53.9
Dor	Unemployment rate, %	WB	10.9	13.7	13.1	12.0	10.4	9.6
Φ	Public debt, % of GDP	IMF	29.9	32.4	39.4	40.4	30.8	29.5
Public Finance	Net interest payment, % of government revenue	IMF	4.9	6.3	6.5	6.0	4.7	6.5
— ц	Primary balance, % of GDP	IMF	-1.7	-2.9	-2.8	-1.3	0.1	-3.7
a jc	Current-account balance, % of GDP	IMF	-2.6	1.4	-4.4	-0.9	-5.4	-4.1
External	Total reserves, months of imports	WB	4.2	5.2	4.6	4.4	3.7	4.7
ωÑ	NIIP, % of GDP	IMF	-43.1	-40.6	-53.1	-30.6	-34.9	-24.7
ia Z	NPL ratio, % of total loans	IMF	3.7	5.0	3.9	3.0	2.0	1.6
Financial Stability	Tier 1 ratio, % of risk-weighted assets	IMF	13.9	13.3	14.9	15.0	17.2	15.3
i to	Credit to the private sector, % of GDP	WB	67.5	65.5	75.2	72.4	54.5	49.0
	CO. per EUR 1,000 of GDP, mtCO.e	EC	185.2	177.2	173.9	169.2	169.2	-
	Income share of bottom 50%, %	WID	13.7	14.4	13.7	14.2	14.2	-
ESG	Labour-force participation rate, %	WB	57.7	57.7	54.0	56.3	58.3	-
S	Old-age dependency ratio, %	UN	11.1	11.7	12.0	12.3	12.7	13.1
	Composite governance indicators*	WB	-0.3	-0.3	-0.4	-0.4	-0.5	-
	Political stability, index	WB	-1.3	-1.4	-1.1	-1.1	-1.0	-

^{*}Average of the following five World Bank Worldwide Governance Indicators: Control of Corruption, Voice and Accountability, Rule of Law, Government Effectiveness, Regulatory Quality.

Scope Ratings GmbH

Lennéstraße 5 Phone: +49 30 27891-0
D-10785 Berlin Fax: +49 30 27891-100
scoperatings.com info@scoperatings.com

in

Bloomberg: RESP SCOP

Scope contacts

Disclaimer

© 2024 Scope SE & Co. KGaA and all its subsidiaries including Scope Ratings GmbH, Scope Ratings UK Limited, Scope Fund Analysis GmbH, and Scope ESG Analysis GmbH (collectively, Scope). All rights reserved. The information and data supporting Scope's ratings, rating reports, rating opinions and related research and credit opinions originate from sources Scope considers to be reliable and accurate. Scope does not, however, independently verify the reliability and accuracy of the information and data. Scope's rating reports, rating opinions, or related research and credit opinions are provided 'as is' without any representation or warranty of any kind. In no circumstance shall Scope or its directors, officers, employees and other representatives be liable to any party for any direct, incidental or other damages, expenses of any kind, or losses arising from any use of Scope's ratings, rating reports, rating opinions, related research or credit opinions. Ratings and other related credit roll opinions is susued by Scope are, and have to be viewed by any party as, opinions on relative credit risk and not a statement of fact or recommendation to purchase, hold or sell securities. Past performance does not necessarily predict future results. Any report issued by Scope is not a prospectus or similar document related to a debt security or issuing entity. Scope issues credit ratings and related research and opinions with the understanding and expectation that parties using them will assess independently the suitability of each security for investment or transaction purposes. Scope's credit ratings address relative credit risk, they do not address other risks such as market, liquidity, legal, or volatility. The information and data included herein is protected by copyright and other laws. To reproduce, transmit, transfer, disseminate, translate, resell, or store for subsequent use for any such purpose the information and data contained herein, contact Scope Ratings GmbH at Lennéstraße 5, D-10785 Berlin.